Low Cost Triple CRT Driver

Preliminary Data Sheet

CVA2403T

FEATURES

CORPORATION

•	Rise/Fall Time	. 4.0ns
•	Swing	65V _{P-P}
	Supply Voltage	90V

High Input Impedance

APPLICATIONS

• CRT driver for up to 82kHz monitors

- Excellent Gray Scale Linearity
- Emitter Peaking Option
- Adjustable Gain

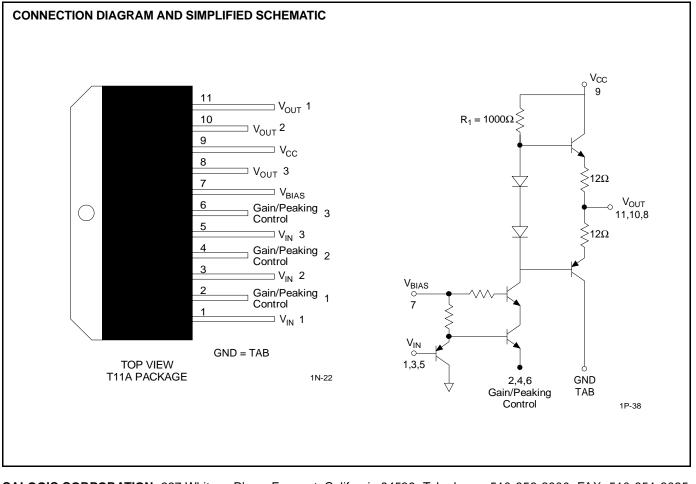
DESCRIPTION

The CVA2403T is a high input impedance wideband triple amplifier. The device is specifically designed to drive a CRT featuring a high speed buffer for easy matching to a pre-amplifier, no crossover distortion for excellent gray scale linearity, external emitter peaking to maximize the high frequency gain at the cross hatch pattern and an adjustable gain for ease of use. This device can drive monitors with resolutions of 1280 X 1024 (interlaced) with pixel frequencies of 220MHz.

The part is housed in the industry standard 11-lead TO-220 molded power package. The heat sink is grounded.

ORDERING INFORMATION

Part	Package	Temperature
CVA2403T	T11A	-20°C to +100°C



CVA2403T



ABSOLUTE MAXIMUM RATINGS

Supply Voltage	90V
Power Dissipation	
Storage Temperature	0°C

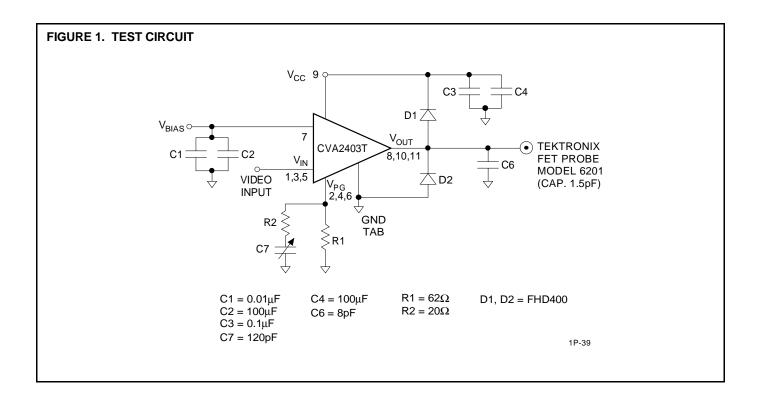
Operating Temperature	-20°C to +100°C
Lead Temperature	+300 ^o C

DC ELECTRICAL CHARACTERISTICS $V_s = 80V$, $C_L = 8pF$, $DC_{INPUT BIAS} = 12V$, $V_{IN} = 3.4V$, $V_{OUT} = 50V_{p-p}$. $T_{CASE} = +25^{\circ}C$. See Figure 1.

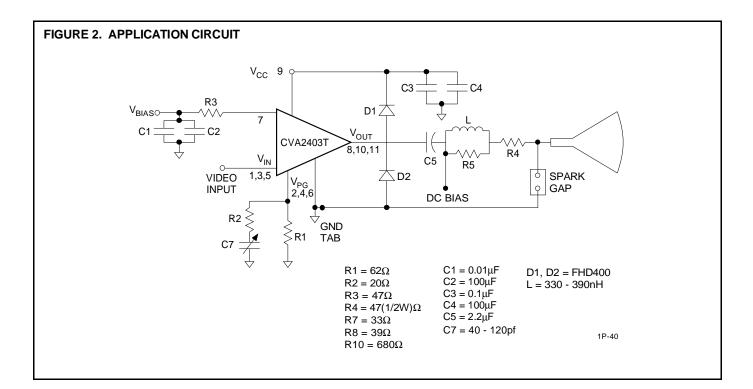
SYMBOL	CHARACTERISTICS	MIN	TYP	MAX	UNITS
Icc	Supply Current	30	34	40	mA
Vout DC	Output DC Level	40	45	50	V
Av	Voltage Gain	13	15	17	V
	Gain Matching		0.2		dB

AC ELECTRICAL CHARACTERISTICS $V_s = 80V$, $C_L = 8pF$, $DC_{INPUT BIAS} = 12V$, $V_{IN} = 3.4V$, $V_{OUT} = 50V_{p-p}$. $T_{CASE} = +25^{\circ}C$. See Figure 1.

SYMBOL	CHARACTERISTICS	MIN	ТҮР	MAX	UNITS
Tr	Rise Time		4	4.5	ns
T _f	Fall Time		4	4.5	ns
Le	Linearity		6		%
OS	Overshoot		5		%



CVA2403T



APPLICATION INFORMATION

The CVA2403T is a high voltage triple CRT driver suitable for VGA, Super VGA, IBM[®] 8514, 1280 x 1024 and 1024 x 768 non-interlaced display applications. The CVA2403T features 80V operation. The part is housed in the industry standard 11 lead TO-220 molded power package. The heat sink is floating and may be grounded for ease of manufacturing and RFI shielding.

Thermal Considerations

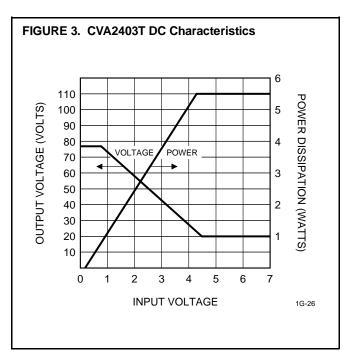
The transfer characteristics of the amplifier are shown in *Figure 4.* Since this is a class A input stage, power supply current increases as the input signal increases and consequently power dissipation also increases.

The CVA2403T cannot be used without heat sinking. *Figure 2* shows the power dissipated in each channel over the operating voltage range of the device. Under white screen conditions, i.e.: 20V output, dissipation increases to 16W total. The CVA2403T case temperature must be maintained below $+90^{\circ}$ C. If the maximum expected ambient temperature is $+50^{\circ}$ C, then a heat sink is needed with thermal resistance equal to or less than:

$$R_{th} = \frac{(90 - 50^{\circ}C)}{16W} = 2.5^{\circ}C/W$$

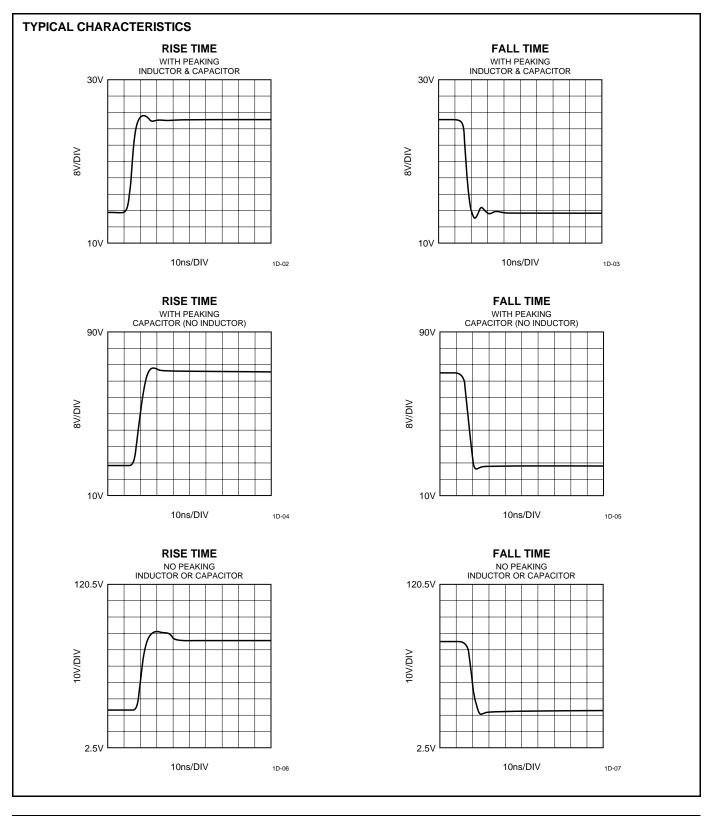
The CVA2403T maximum load is 600Ω to ground or V⁺.

The output of CVA2403T is not short circuit proof. Any resistance to V⁺ or Ground should be > 600Ω .



CVA2403T





Information furnished by Calogic is believed to be accurate and reliable. However, no responsibility is assumed for its use: nor for any infringement of patents or other rights of third parties which may result from its use. No license is granted by implication or otherwise under any patent rights of Calogic.

CALOGIC CORPORATION, 237 Whitney Place, Fremont, California 94539, Telephone: 510-656-2900, FAX: 510-651-3025

CVA2401T

