

## 1N5820 THRU 1N5822

#### SCHOTTKY BARRIER RECTIFIER

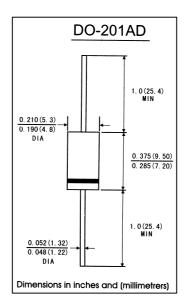
Reverse Voltage - 20 to 40 Volts Forward Current - 3.0Ampere

#### **FEATURES**

- . Plastic package has Underwriters Laboratory Flammability Classification 94V-0
- . Metal sliicon junction ,majority carriet conduction
- . Guard ring for overcoltage protection
- . Low power loss, high efficiency
- . High current capability ,Low forward voltage drop
- . High surge capability
- . For use in low voltage ,high frequency inverters, free wheeling , and polarilty protection applications
- . High temperature soldering guaranteed:  $250^{\circ}$ C/10 seconds at terminals, 0.375"(9.5mm)lead length,5lbs.(2.3kg)tension



- . Case: JEDEC DO-201AD molded plastic body
- . Terminals: Solder plated, solderable per MIL-STD-750, method 2026
- . Polarity: coler band denotes cathode end
- . Mounting Position: Any
- . Weight: 0.0041 ounce, 1.15 gram



#### **MAXIMUM RATINGS AND ELECTRICAL CHARACTERISTICS**

(Ratings at 25 °C ambient temperature unless otherwise specified, Single phase, half wave, resistive or inductive) load. For capacitive load, derate by 20%)

	Symbols	1N5820	1N5821	1N5822	Units
Maximum repetitive peak reverse voltage	Vrrm	20	30	40	Volts
Maximum RMS voltage	VRMS	14	21	28	Volts
Maximum DC blocking voltage	VDC	20	30	40	Volts
Maximum non-repetitive peak reverse voltage	Vrsm	24	36	48	Volts
Macimum average forward rectified current 0.375"(9.5mm)lead length at TL=90°C	I(AV)	3.0		Amp	
Peak forward surge current 8.3ms singel half sine-wave superimposed on rated load (JEDEC method) at TL=75°C)	lfsm	80.0		Amps	
Maximum instantaneous forward voltage at 1.0 A(Note 1)	VF	0.475	0.500	0.525	Volts
Maximum instantaneous forward voltage at 3.1 A(Note 1)	VF	0.850	0.900	0.950	Volts
Maximum instantaneous reverse TA=25℃	lr.	1.5		mA	
current at rated DC blocking voltage(Note 1) TA=100℃	IK IK	20.0			
Typeical thermal resistance(Note 2)	$R \theta$ JA	40.0 10.0		°C/W	
	RθJL				
Operating junction and storage temperature range	TJ/TSTG	-65 to +125		$^{\circ}$	

Notes: 1. Pulse test:  $300 \,\mu$  s pulse width,1% duty cycle

2.Thermal resistance (from junction to ambient) Vertical P.C.B. Mounted, 0.500" (12.7mm) lead length with 2.5X2.5 (63.5X63.5mm) copper pads

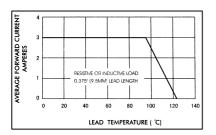
## 1N5820 THRU 1N5822

#### SCHOTTKY BARRIER RECTIFIER

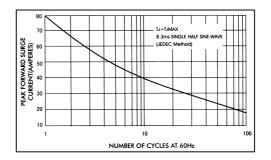
Reverse Voltage - 20 to 40 Volts Forward Current - 3.0Ampere

## **RATINGS AND CHARACTERISTIC CURVES 1N5820 THRU 1N5822**

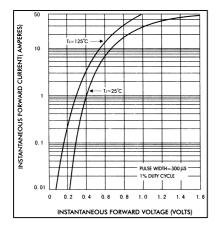
#### **FLG.1-FORWARD CURRENT DERATING CURVE**



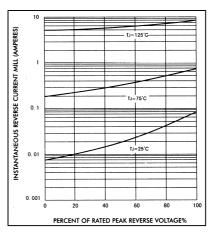
# FIG.2-MAXIMUM NON-REPETITIVE PEAK FORWARD SURGE CURRENT



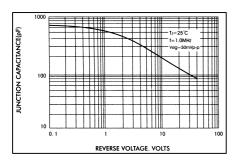
## FIG.3-TYPICAL INSTANTANEOUS FORWARD CHARACTERISTICS



### FIG.4-TYPICAL REVERSE CHARACTERISTICS



#### FIG.5-TYPICAL JUNCTION CAPACITANCE



#### FIG.6-TYPICAL TRANSIENT THERMAL IMPEDANCE

