

Class A Amplifier with 2 Independent Gain Blocks

GP509 DATA SHEET

FEATURES

- low amplifier current (typical 105 μA)
- · low noise and distortion
- 1.0 to 5 VDC operating range
- · independent preamplifier
- · Class A output stage
- variable transducer current
- 4.0 k Ω microphone decoupling resistor, on-chip

STANDARD PACKAGING

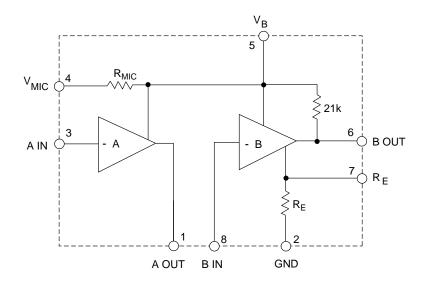
- 8 pin MICROpac
- 8 pin PLID [®]
- 8 pin SLT
- Chip (61 x 55 mils)

DESCRIPTION

The GP509 is a Class A amplifier utilizing Gennum's proprietary low voltage JFET technology. It consists of a single-ended, low noise inverting gain block, a Class A output stage, and an on-chip microphone decoupling resistor.

Block A typically has an open loop voltage gain of 56 dB, with the closed loop gain set by the ratio of the feedback resistor to the source impedance. It is recommended that the maximum closed loop gain be 20 dB lower than the open loop gain. All blocks of the device are internally bias compensated, preventing any DC current flow via external feedback resistors. Without this compensation, audible scratchiness would be present during changes in volume control settings.

The output stage of the GP509 is a Class A current drive. It has a fixed reference voltage of typically 30 mV at pin 7 of the device. The current that flows in the transducer is the ratio of the 30 mV reference voltage and the on-chip emitter resistor ($R_{\rm E}$). To increase the bias current in the transducer, simply place an external $R_{\rm E}$ resistor from pin 7 to ground, thereby decreasing the equivalent emitter resistance and increasing the current.



BLOCK DIAGRAM

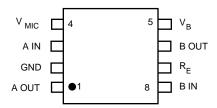
Revision Date: January 1996 Document No. 510 - 71 - 04

ABSOLUTE MAXIMUM RATINGS

VALUE / UNITS
5V DC
25 mW
-10° to + 40° C
-20° to + 70°C

CAUTION CLASS 1 ESD SENSITIVITY

PIN CONNECTION



ELECTRICAL CHARACTERISTICS

Supply Voltage = +1.3 VDC, Frequency = 1 kHz, Temperature = 25°C

PARAMETER	SYMBOL	CONDITIONS	MIN	TYP	MAX	UNITS
Amplifier Current	I_{AMP}		55	105	150	μА
Transducer Current	ITRANS	RE = ∞	225	300	375	μА
Maximum Transducer Current	ITRANS(MAX)	R _E = 0 Ω	2	-	-	mA
Voltage Gain	Ay	S1 = b V _{OUT} = 500 mVRMS	58	61	64	dB
Harmonic Distortion	THD	S1 = b V _{OUT} = 500 mV _{RMS}	-	1	4	%
Input Referred Noise	IRN	NFB 0.2 to 10 kHz at 12dB/Oct	-	1	2	μV RMS
Stable with Battery Resistance Resistance (R _B) to:	Stability	R _B = 22 Ω	-	-	22	Ω
Input Bias Current	IBIAS	R _{FA} = 1M	-50	0	50	nA
Microphone Resistance	RMIC		3	4	5	kΩ
Emitter Bias Voltage (Pin 7)	V _{RE}		-	30	-	mV
On Chip Emitter Resistor	RE		-	100	-	Ω
A Output Current Capability (Pin 1)	I _{OUT}		-	30	-	μА

 $Note: \ \ All \ parameters \ and \ switches \ \ as \ shown \ in \ Test \ Circuit \ unless \ otherwise \ stated \ in \ CONDITIONS \ column$

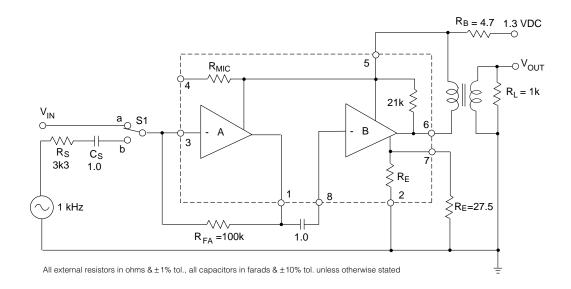


Fig. 1 Test Circuit

510 - 71 - 04 2

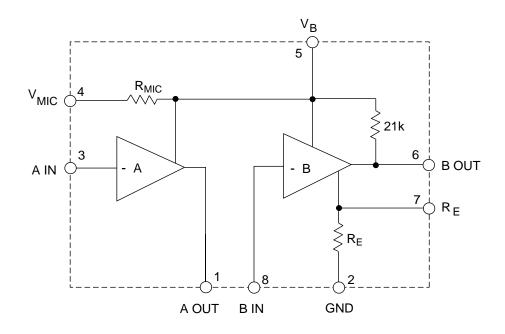


Fig. 2 Functional Schematic

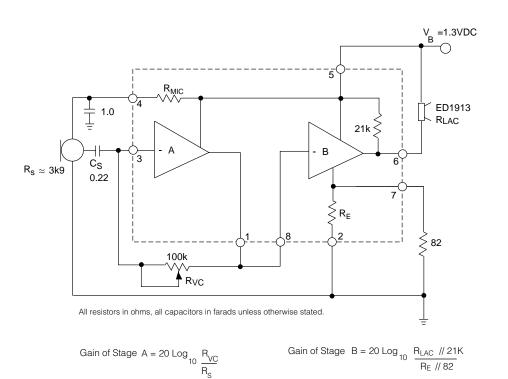


Fig. 3 Typical Hearing Aid Circuit

3

510 - 71 - 04

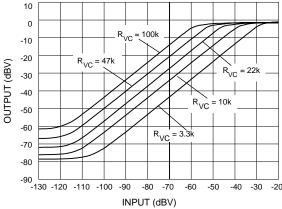


Fig.4 I/O Characteristics for Various Gain Settings

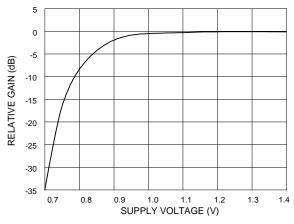


Fig.6 Gain vs Supply Voltage

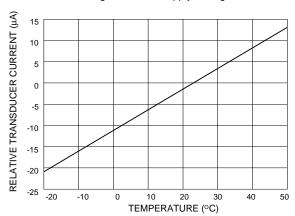


Fig. 8 Transducer Current vs Temperature

REVISION NOTES

Au bump removed

Gennum Corporation assumes no responsibility for the use of any circuits described herein and makes no representations that they are free from patent infringement.

© Copyright 1989 Gennum Corporation. All rights reserved. Printed in Canada.

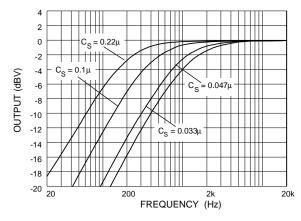


Fig. 5 Closed Loop Frequency Response for Various C_S Values

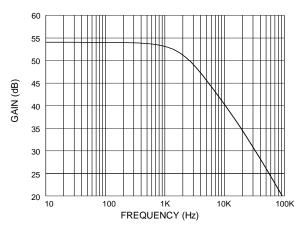


Fig.7 Preamplifier Open Loop Frequency Response

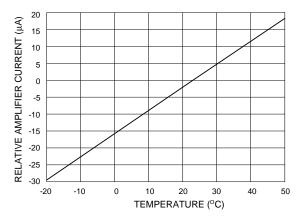


Fig. 9 Amplifier Current vs Temperature

DOCUMENT IDENTIFICATION

PRODUCT PROPOSAL

This data has been compiled for market investigation purposes only, and does not constitute an offer for sale.

ADVANCE INFORMATION NOTE

This product is in development phase and specifications are subject to change without notice. Gennum reserves the right to remove the product at any time. Listing the product does not constitute an offer for sale.

PRELIMINARY DATA SHEET

The product is in a development phase and specifications are subject to change without notice.

DATA SHEET

The product is in production. Gennum reserves the right to make changes at any time to improve reliability, function or design, in order to provide the best product possible.

510 - 71 - 04 4