HAMAMATSU

PHOTOMULTIPLIER TUBE R3896

PATENT PENDING

High Q.E Multialkali Photocathode New Electro-Optical Design 28mm (1-1/8 Inch) Diameter, 9-Stage, Side-On Type

FEATURES

High Sensitivity

Radiant at 450nm (peak) 90mA/W (Typ.) at 633nm 73mA/W (Typ.) **Quantum Efficiency** at 260nm (peak) 30% (Typ.) at 633nm (peak) 14% (Typ.) ●Wide Spectral Response 185 to 900nm High Signal to Noise Ratio

- Newly Designed Electro Optical Structure

APPLICATIONS

- Biomedical Analysis Blood Analyzer, Flow Cytometer, DNA Sequencer
- Environmental Monitoring NOx Analyzer
- Spectroscopy

Fluorescence Spectrometer, Raman Spectrometer, UV-VIS Spectrometer

Semiconductor Industry

Wafer Inspection, Particle Counter

Figure 1: Electro Optical Structure

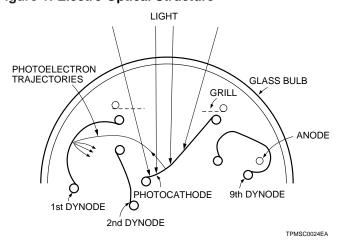
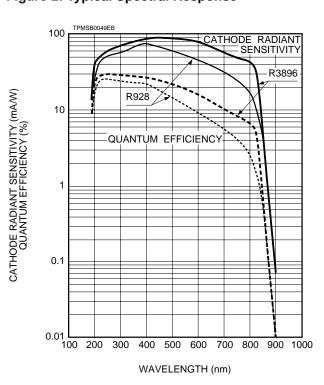




Figure 2: Typical Spectral Response



Subject to local technical requirements and regulations, availability of products included in this promotional material may vary. Please consult with our sales office.

Information furnished by HAMAMATSU is believed to be reliable. However, no responsibility is assumed for possible inaccuracies or ommissions. Specifications are subject to change without notice. No patent right are granted to any of the circuits described herein. © 1994 Hamamatsu Photonics K.K.

GENERAL

Parameter	Description/Value	Unit
Spectral Response	185 to 900	nm
Wavelength of Maximum Response	450	nm
Photocathode		
Material	Multialkali	_
Minimum Effective Area	8×24	mm
Window Material	UV glass	_
Dynode		
Structure	Circular-cage	_
Number of Stages	9	_
Direct Interelectrode Capacitances		
Anode to Last Dynode	4	pF
Anode to All Other Electrodes	6	pF
Base	JEDEC No. B11-88	_
Weight	Approx. 45	g
Suitable Socket	E678-11A (option)	_

MAXIMUM RATINGS (Absolute Maximum Values)

Parameter	Value	Unit
Supply Voltage		
Between Anode and Cathode	1250	Vdc
Between Anode and Last Dynode	250	Vdc
Average Anode Current ^A	0.1	mA
Ambient Temperature	-80 to +50	℃

CHARACTERISTICS (at 25°C)

Parameter	Min.	Тур.	Max.	Unit	
Cathode Sensitivity					
Luminous B	475	525	_	μA/lm	
Radiant at 254nm	_	60	_	mA/W	
450nm	_	90	_	mA/W	
633nm	_	73	_	mA/W	
852nm	_	5.0	_	mA/W	
Quantum Efficiency at 254nm	_	29.3	%		
450nm	_	24.8	_	%	
633nm	_	14.3	_	%	
852nm	_	0.73	_	%	
Blue ^C	_	15	_	μA/lm-b	
Red/White Ratio D	_	0.4	_	_	
Anode Sensitivity					
Luminous ^E	3000	5000		A/Im	
Gain ^E	_	9.5 × 10 ⁶	_	_	
Anode Dark Current ^F (after 30min. storage in the darkness)	_	10	50	nA	
Time Response					
Anode Pulse Rise Time ^G	_	2.2	_	ns	
Electron Transit Time H	_	22	_	ns	
Transit Time Spread (TTS) ¹	_	1.2	ns		
Anode Current Stability J					
Current Hysteresis	_	0.1	_	%	
Voltage Hysteresis	_	1.0	_	%	

NOTES


- A: Averaged over any interval of 30 seconds maximum
- B:The light source is a tungsten filament lamp operated at a distribution temperature of 2856K. Supply voltage is 100 volts between the cathode and all other electrodes connected together as anode.
- C:The value is cathode output current when a blue filter(Coming CS-5-58 polished to 1/2 stock thickness) is interposed between the light source and the tube under the same condition as Note B.
- D:Red/White ratio is the quotient of the cathode current measured using a red filter(Toshiba R-68) interposed between the light source and the tube by the cathode current measured with the filter removed under the same conditions as Note B.
- E: Measured with the same light source as Note B and with the voltage distribution ratio shown in Table 1 below.

Table 1:Voltage Distribution Ratio

Electrodes	ŀ	<	Dу	1 D	у2	Dy3	D	y4	Dy	/5	Dye	D	у7	D	y8	D	у9		Р
Ratio		1		1	1	1	1		1	1		1		1		1		1	

Supply Voltage: 1000Vdc, K: Cathode, Dy: Dynode, P: Anode

- F: Measured with the same supply voltage and voltage distribution ratio as Note E after removal of light.
- G:The rise time is the time for the output pulse to rise from 10% to 90% of the peak amplitude when the entire photocathode is illuminated by a delta function light pulse.
- H:The electron transit time is the interval between the arrival of delta function light pulse at the entrance window of the tube and the time when the anode output reaches the peak amplitube. In measurement, the whole photocathode is illuminated.
- I: Also called transit time jitter. This is the fluctuation in electron transit time between individual pulses in the signal photoelectron mode, and may be defined as the FWHM of the frequency distribution of electron transit times
- J: Hysteresis is temporary instability in anode current after light and voltage are applied.



(1)Current Hysteresis

The tube is operated at 750 volts with an anode current of 1 microampere for 5 minutes. The light is then removed from the tube for a minute. The tube is then re-illuminated by the previous light level for a minute to measure the variation.

(2)Voltage Hysteresis

The tube is operated at 300 volts with an anode current of 0.1 micro-ampere for 5 minutes. The light is then removed from the tube and the supply voltage is quickly increased to 800 volts. After a minute, the supply voltage is then reduced to the previous value and the tube is re-illuminated for a minute to measure the variation.

Figure 3: Typical Temperature Characteristics of Dark Current (at 1000V, after 30minutes storage)

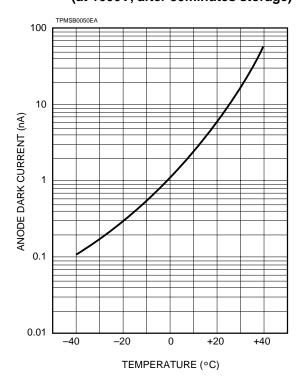


Figure 4: Anode Luminous Sensitivity and Gain Characteristics

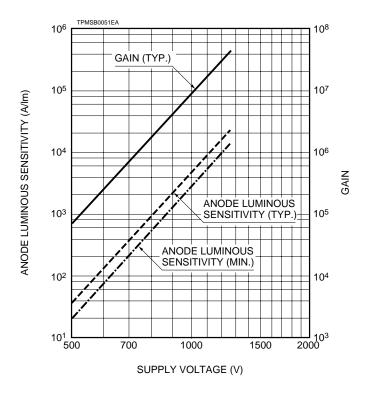


Figure 5: Typical Time Response

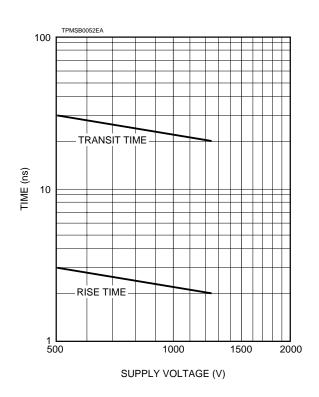


Figure 6: Typical Temperature Coefficient of Anode Sensitivity

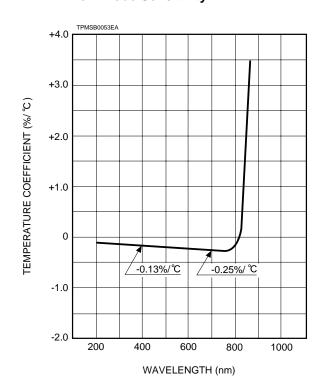


Figure 7: Dimensional Outline and Basing Diagram (Unit:mm)

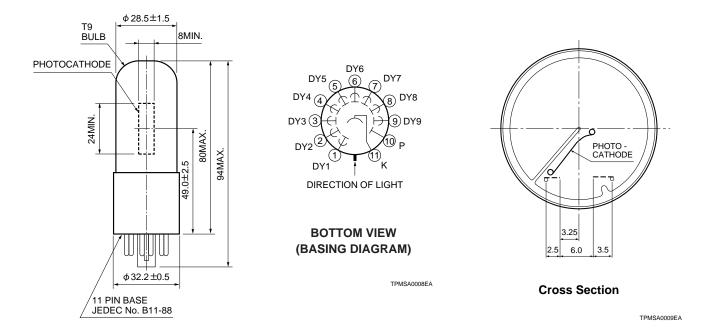
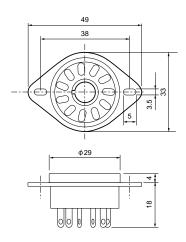


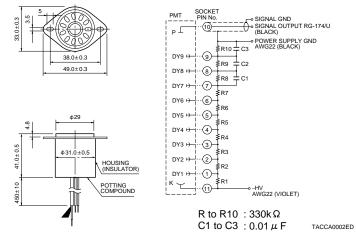
Figure 8: Optional Accessories (Unit:mm)

Socket E678-11A



TACCA0064EA

D Type Socket Assembly E717-21



※Hamamatsu also provides C4900 series compact high voltage power supplies and C6270 series DP type socket assemblies which incorporate a DC to DC converter type high voltage power supply.

Warning-Personal Safety Hazards

Electrical Shock–Operating voltages applied to this device present a shock hazard.

X PATENT PENDING: JAPAN 4, USA 4, EUROPE 4

HAMAMATSU

HAMAMATSU PHOTONICS K.K., Electoron Tube Center

314-5, Shimokanzo, Toyooka-village, Iwata-gun, Shizuoka-ken, 438-0193, Japan, Telephone: (81)539/62-5248, Fax: (81)539/62-2205 *U.S.A.*: Hamamatsu Corporation: 360 Foothill Road, Bridgewater. N.J. 08807-0910, U.S.A., Telephone: (1)908-231-0960, Fax: (1)908-231-1218

Germany: Hamamatsu Photonics Deutschland GmbH: Arzbergerstr. 10, D-82211 Herrsching am Ammersee, Germany. Telephone: (49)8152-375-0, Fax: (49)8152-2658

France: Hamamatsu Photonics France S.A.R.L.: 8, Rue du Saule Trapu, Parc du Moulin de Massy, 91882 Massy Cedex, France, Telephone: (33)1 69 53 71 00, Fax: (33)1 69 53 71 10

United Kingdom: Hamamatsu Photonics UK Limted: Lough Point, 2 Gladbeck Way, Windmill Hill, Enfield, Middlesex ENZ 7JA, United Kingdom, Telephone: (44)181-367-3560, Fax: (44)181-367-6384

North Europe: Hamamatsu Photonics Norden AB: Färögatan 7, S-164-40 Kista Sweden, Telephone: (46)8-750-58-95

Italy: Hamamatsu Photonics Italia: S.R.L.: Via Della Moia, 1/E, 20020 Arese, (Milano), Italy, Telephone: (39)2-935 81 733, Fax: (39)2-935 81 741