

# **Connectorized ELEDS**

# **Technical Data**

#### LST0X00

#### **Features**

- Industry Standard FC and ST<sup>®</sup> Connectors
- 1300 nm Wavelength
- Linewidth <110 nm
- High Reliability
- Range of Flange Options
- -40°C to +80°C Operation


#### **Applications**

- Optical Data Communication Transmitters
- E-O Convertors
- LANS
- FDDI Networks
- FITL
- Single Mode: LST0400 Multimode: LST0500

#### **Description**

The LST range of products includes a wide variety of connectorized ELED emitters for both single mode and multimode operation. The products have been developed for low cost and wide operating temperature applications such as telecom FITL and datacom FDDI LANS. Variants are available in industry standard connector types with a selection of mounting flange options.

The product range features a high reliability ridge waveguide ELED manufactured using our MOVPE process. The construction of the products includes a hermetically sealed ELED and is designed to be compatible with the environmental requirements of the Bellcore TA-TSY-000983 document.



### **Absolute Maximum Ratings**

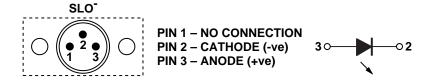
Absolute maximum limits mean that no catastrophic damage will occur if the product is subjected to these ratings for short periods, provided each limiting parameter is in isolation and all other parameters have values within the performance specification. It should not be assumed that limiting values of more than one parameter can be applied to the product at the same time.

			Lin	Limits	
Parameter	Symbol	Conditions	Min	Max	Units
Forward Current	If	DC	-	175	mA
Reverse Voltage	Vr	DC	-	2	V
Operating Temperature	Тс		-40	+80	°C
Storage Temperature	Ts		-40	+85	°C
Soldering		10 seconds	-	260	°C

### **Performance Specification**

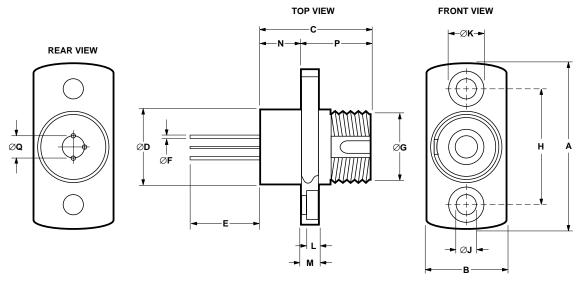
Parameter	Symbol	Test Conditions	Minimum	Maximum	Units
		CW, Tc = $25$ °C, If = 100mA unless otherwise stated			
Launched Optical Power	Ро	LST0400: into 9/125 fiber	5	12	μW
		LST0500: into 50/125 fiber	50	-	μW
Optical Power Over Temp.	dPo/dT	Tc = -40°C to $+80$ °C	-	± 6	dB
Central Wavelength	λ		1285	1345	nm
Spectral Width	Δλ	Tc = -40°C to $+80$ °C	-	110	nm
Wavelength Temp Coefficient	dλ/dT	Tc = -40°C to $+80$ °C	-	0.8	nm/°C
Rise/Fall Times	τr/τf	10% to 90% points	-	3	nS
Forward Voltage	Vf		-	1.7	V
Reverse Leakage	Vr	Bias = -2 V	-	200	μА

#### **Electrical Pin Out**



## **Mechanical Outline Options**

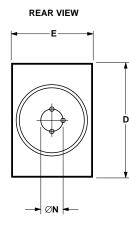
## LST0X00-FC-A

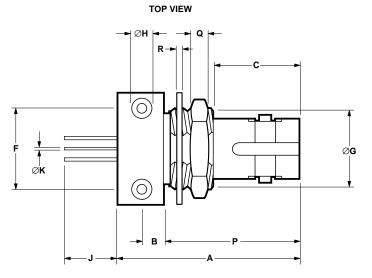


DIM.	MIN.	MAX.	DIM.	MIN.	MAX.
Α	-	19.50	ØJ	2.08	2.32
В	-	9.50	ØK	-	4.20
С	-	13.0	L	-	1.70
ØD	-	9.0	м	-	2.20
Е	12.0	-	N	-	4.80
ØF	0.41	0.47	Р	-	8.20
ØG	M8 x 0.75		ØQ	2.54 NOM.	
н	13.35	13.55			

ALL DIMENSIONS IN MILLIMETERS

## LST0X00-ST-F

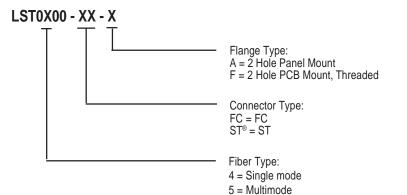




DIM.	MIN.	MAX.	DIM.	MIN.	MAX.
Α	-	21.0	ØH	2-56 UNC-2B	
В	1.8	2.2	J	12.0	-
С	9.6	9.8	ØK	0.41	0.47
D	-	12.9	ØN	2.54 NOM.	
E	9.3	9.7	Р	14.9	15.3
F	9.43	9.63	Q	2.54 NOM.	
ØG	3/8-32 UNEF-2A		R	0.50 NOM.	

ALL DIMENSIONS IN MILLIMETERS

### **Ordering Information**



Preferred Options: LST0400-FC-A LST0400-ST-F LST0500-FC-A LST0500-ST-F

Additional options are available to meet your specific needs. Please contact your local representative for details.

ST<sup>®</sup> is a Registered Trademark of AT&T