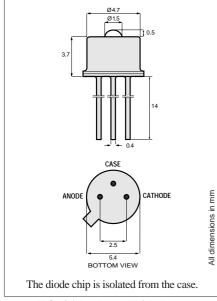
1A388 820nm **High-Performance LED**

Datacom, Intra-Office Telecom

This device is designed for Ethernet 100 Mbps and Intra-Office Telecom applications and offers an excellent price/performance ratio for costeffective solutions. Its double-lens optical system results in optimum coupling of power into the fiber. And it matches the 1A354 PIN Photodiode.





TO-46 Package With Lens

Optical and Electrical Characteristics (25° C Case Temperature)								
PARAMETER	SYMBOL	MIN.	TYP.	MAX.	UNIT	TEST CONDITIO	N	
Fiber-Coupled Power	P _{fiber}	40	50		μW	I _F =50mA (Note 1)	Fiber: 62.5/125µm	
Rise and Fall Time (10-90%)	$t_{\rm r}, t_{\rm f}$			2	ns	I _F =50mA (no bias)	Graded	
Bandwidth (3dB _{el})	fc	200	250		MHz	$I_{\rm F}$ =50 mA	Index NA=0.275	
Peak Wavelength	λ _p	800	820	840	nm	$I_{\rm F}$ =50 mA		
Spectral Width (FWHM)	Δλ			60	nm	$I_{\rm F}$ =50 mA		
Forward Voltage	V _F			1.85	V	$I_{\rm F}$ =50 mA		
Reverse Current	I _R			20	μΑ	$V_{\rm R}=1{ m V}$		
Capacitance	С		20		pF	$V_{\rm R}$ =0V, f=1 M	IHz	

Note 1: Measured at the exit of 100 meters of fiber.

Absolute Maximum Ratings		
PARAMETER	SYMBOL	LIMIT
Storage Temperature	T _{stg}	-55 to +125°C
Operating Temperature	T _{op}	-55 to +125°C
Electrical Power Dissipation	P _{tot}	250 mW
Continuous Forward Current (f≤10 kHz)	$I_{\rm F}$	110 mA
Peak Forward Current (duty cycle≤50%, f≥1 MHz)	I _{FRM}	180 mA
Reverse Voltage	V _R	1.5 V
Soldering Temperature (2mm from the case for 10 sec)	T _{sld}	260° C

Thermal Characteristics PARAMETER SYMBOL MIN. TYP. MAX. UNIT Thermal Resistance - Infinite Heat Sink 100 $^{\circ}C/W$ R_{thic} Thermal Resistance - No Heat Sink 400 °C/W R_{thja} Temperature Coefficient - Optical Power -0.6 %/°C dP/dT_i $d\lambda/dT_{i}$ Temperature Coefficient - Wavelength 0.3 nm/°C

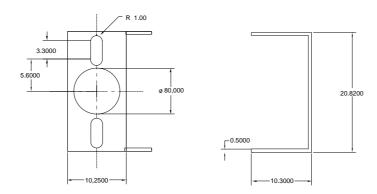
12940.11 1996-10-02

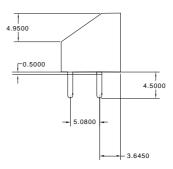


Europe: Tel (46) 8 58 02 45 00 Fax (46) 8 58 02 01 10 Tel (44) 1291 436180 Fax (44) 1291 436771

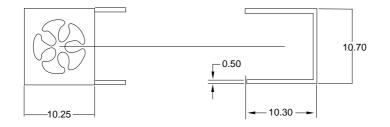
America:Tel 1-800-96MITELFax (613) 592-6909Asia:Tel (65) 293 5312Fax (65) 293 8527

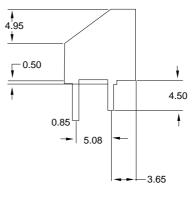
Clip for SC-2A





Clip for Pigtail-3A

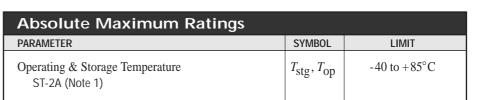




ST-2A	
Package	

Emitter or Detector in ST® Package

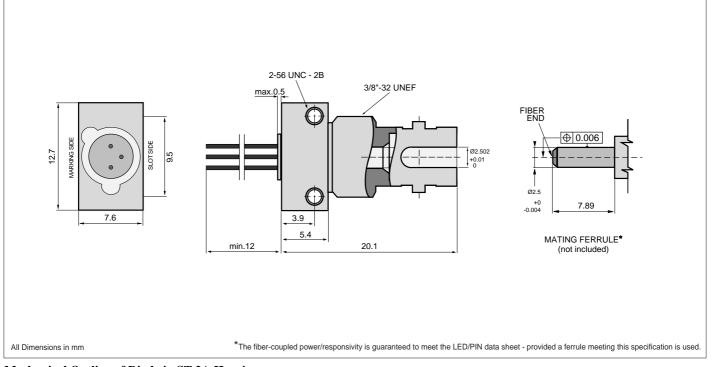
Mitel emitters and detectors can be provided in this low-profile ST® package. The device is electrically isolated from the ST[®] receptacle to facilitate electrical connection. And optimum fiber-coupled power or responsivity is ensured by active alignment against the fiber.



Note 1: Temperature range can be extended to -55° to +125°C on request.

Thermal Characteristics						
PARAMETER	SYMBOL	MIN.	TYP.	MAX.	UNIT	
Thermal Resistance - Infinite Heat Sink (Note 2)	R _{thcc}			40	°C/W	
Thermal Resistance - No Heat Sink (Note 2)	R _{thca}			200	°C/W	
Thermal Resistance - On PC Board (Note 2)	Rthca		80		°C/W	

Note 2: Add R_{thic} for emitter or detector to estimate the total thermal resistance.



Mechanical Outline of Diode in ST-2A Housing (ST is a registered trademark of AT&T)

103326 1994-09-20

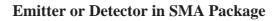


 Europe:
 Tel (46) 8 58 02 45 00
 Fax (46) 8 58 02 01 10

 Tel (44) 1291 436180
 Fax (44) 1291 436771

SMA-2A
Package

Mitel emitters and detectors can be provided in this low-profile SMA package. The device is electrically isolated from the SMA receptacle to facilitate electrical connection. And optimum fiber-coupled power or responsivity is ensured by active alignment against the fiber.

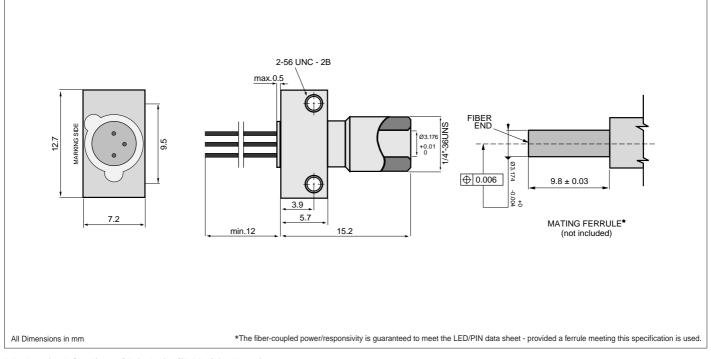


Absolute Maximum Ratings						
PARAMETER	SYMBOL	LIMIT				
Operating & Storage Temperature SMA-2A (Note 1)	$T_{\rm stg}, T_{\rm op}$	-40 to +85°C				

Note 1: Temperature range can be extended to -55° to +125°C on request.

Thermal Characteristics					
PARAMETER	SYMBOL	MIN.	TYP.	MAX.	UNIT
Thermal Resistance - Infinite Heat Sink (Note 2)	R _{thcc}			40	°C/W
Thermal Resistance - No Heat Sink (Note 2)	R _{thca}			200	°C/W
Thermal Resistance - On PC Board (Note 2)	Rthca		80		°C/W

Note 2: Add R_{thjc} for emitter or detector to estimate the total thermal resistance.




Mechanical Outline of Diode in SMA-2A Housing

103325 1994-09-20



 Europe:
 Tel (46) 8 58 02 45 00
 Fax (46) 8 58 02 01 10


 Tel (44) 1291 436180
 Fax (44) 1291 436771



SC-2A	١
Package	

Emitter or Detector in SC Package

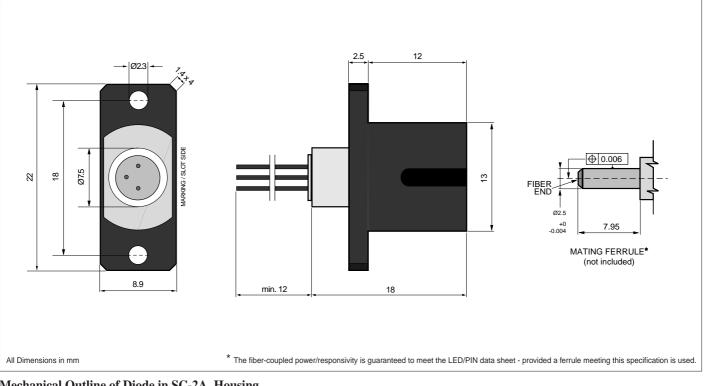
Mitel emitters and detectors can be provided in this low-profile SC package. The device is electrically isolated from the SC receptacle to facilitate electrical connection. And optimum fiber-coupled power or responsivity is ensured by active alignment against the fiber ..



Absolute Maximum Ratings							
PARAMETER	SYMBOL	LIMIT					
Operating & Storage Temperature	$T_{\rm stg}, T_{\rm op}$	$-40 \text{ to } +85^{\circ}\text{C}$					

Thermal Characteristics					
PARAMETER	SYMBOL	MIN.	TYP.	MAX.	UNIT
Thermal Resistance - Infinite Heat Sink (Note 1)	<i>R</i> _{thcc}			40	°C/W
Thermal Resistance - No Heat Sink (Note 1)	R _{thca}			200	°C/W
Thermal Resistance - On PC Board (Note 1)	Rthca		125		°C/W

Note 1: Add R_{thic} for emitter or detector to estimate the total thermal resistance.



Mechanical Outline of Diode in SC-2A Housing

105967 1994-09-20



Europe: Tel (46) 8 58 02 45 00 Fax (46) 8 58 02 01 10 Tel (44) 1291 436180 Fax (44) 1291 436771

Emitter or Detector in Pigtail Package

Mitel emitters and detectors can be provided in this pigtail package with a wide selection of fiber types. The device is electrically isolated from the pigtail receptacle to facilitate electrical connection. And optimum fiber-coupled power or responsivity is ensured by active alignment against the fiber. A special design maximizes the return loss for detectors in this package.



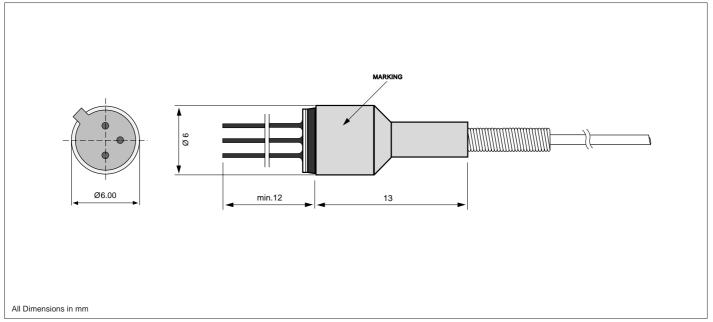
Absolute Maximum Ratings PARAMETER SYMBOL LIMIT $-40 \text{ to } +85^{\circ}\text{C}$ Operating & Storage Temperature (Note 1 & 2) $T_{\rm stg}, T_{\rm op}$

Note 1: Temperature range can be extended to $-55/+125^{\circ}C$ on request. Note 2: Temperature range may be limited by the specification of the fiber.

Thermal Characteristics					
PARAMETER	SYMBOL	MIN.	TYP.	MAX.	UNIT
Thermal Resistance - Infinite Heat Sink (Note 3)	R _{thcc}			25	°C/W
Thermal Resistance - No Heat Sink (Note 3)	<i>R</i> _{thca}			250	°C/W
Thermal Resistance - On PC-Board (Note 3)	<i>R</i> _{thca}		120		°C/W

Note 3: Add R_{thjc} for LED to estimate the total thermal resistance.

Optical Characteristics					
PARAMETER	SYMBOL	MIN.	TYP.	MAX.	UNIT
Return Loss 10/125µm fiber (PIN only)	RL	40	55		dB



Mechanical Outline of Diode in PIGTAIL-3A Housing

105429 1997-07-03



 Europe:
 Tel (46) 8 58 02 45 00
 Fax (46) 8 58 02 01 10

 Tel (44) 1291 436180
 Fax (44) 1291 436771

FC-	-2A
Packa	age

Mitel emitters and detectors can be provided in this low-profile FC package. The device is electrically isolated from the FC receptacle to facilitate electrical connection. And optimum fiber-coupled power or responsivity is ensured by active alignment against the fiber.



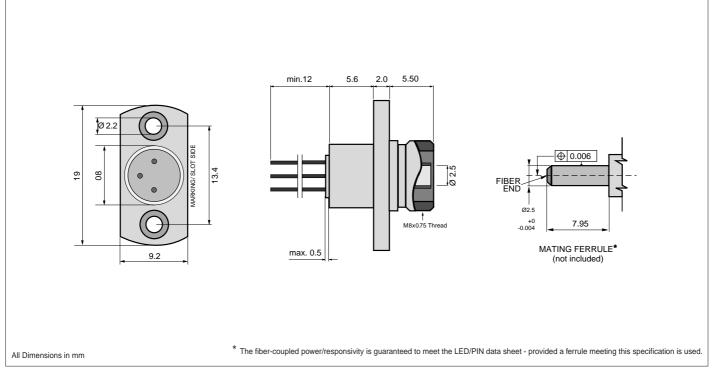
Emitter or Detector in FC Package

Absolute Maximum Ratings								
PARAMETER	SYMBOL	LIMIT						
Operating & Storage Temperature FC-2A (Note 1)	$T_{\rm stg}, T_{\rm op}$	$-40 \text{ to } +85^{\circ}\text{C}$						

Note 1: Temperature range can be extended to -55° to +125°C on request.

Thermal Characteristics							
PARAMETER	SYMBOL	MIN.	TYP.	MAX.	UNIT		
Thermal Resistance - Infinite Heat Sink (Note 2)	R _{thcc}			40	°C/W		
Thermal Resistance - No Heat Sink (Note 2)	R _{thca}			200	°C/W		
Thermal Resistance - On PC Board (Note 2)	Rthca		80		°C/W		

Note 2: Add R_{thjc} for emitter or detector to estimate the total thermal resistance.



Mechanical Outline of Diode in FC-2A Housing

105515 1994-09-20



 Europe:
 Tel (46) 8 58 02 45 00
 Fax (46) 8 58 02 01 10

 Tel (44) 1291 436180
 Fax (44) 1291 436771



http://www.mitelsemi.com

World Headquarters - Canada

Tel: +1 (613) 592 2122 Fax: +1 (613) 592 6909

North America

Tel: +1 (770) 486 0194 Fax: +1 (770) 631 8213

Asia/Pacific

Tel: +65 333 6193 Fax: +65 333 6192

Europe, Middle East, and Africa (EMEA) Tel: +44 (0) 1793 518528 Fax: +44 (0) 1793 518581

Information relating to products and services furnished herein by Mitel Corporation or its subsidiaries (collectively "Mitel") is believed to be reliable. However, Mitel assumes no liability for errors that may appear in this publication, or for liability otherwise arising from the application or use of any such information, product or service or for any infringement of patents or other intellectual property rights owned by third parties which may result from such application or use. Neither the supply of such information or purchase of product or service conveys any license, either express or implied, under patents or other intellectual property rights owned by Mitel or licensed from third parties by Mitel, whatsoever. Purchasers of products are also hereby notified that the use of product in certain ways or in combination with Mitel, or non-Mitel furnished goods or services may infringe patents or other intellectual property rights owned by Mitel.

This publication is issued to provide information only and (unless agreed by Mitel in writing) may not be used, applied or reproduced for any purpose nor form part of any order or contract nor to be regarded as a representation relating to the products or services concerned. The products, their specifications, services and other information appearing in this publication are subject to change by Mitel without notice. No warranty or guarantee express or implied is made regarding the capability, performance or suitability of any product or services (Information concerning possible methods of use is provided as a guide only and does not constitute any guarantee that such methods of use will be satisfactory in a specific piece of equipment. It is the user's responsibility to fully determine the performance and suitability of any equipment using such information and to ensure that any publication or data used is up to date and has not been superseded. Manufacturing does not necessarily include testing of all functions or parameters. These products are not suitable for use in any medical products whose failure to perform may result in significant injury or death to the user. All products and materials are sold and services provided subject to Mitel's conditions of sale which are available on request.

M Mitel (design) and ST-BUS are registered trademarks of MITEL Corporation Mitel Semiconductor is an ISO 9001 Registered Company Copyright 1999 MITEL Corporation All Rights Reserved Printed in CANADA

TECHNICAL DOCUMENTATION - NOT FOR RESALE