
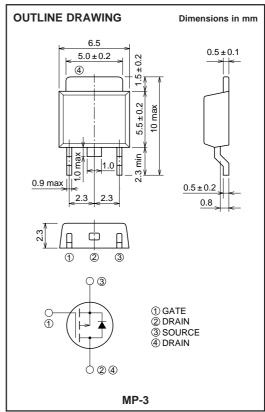


FX6ASJ-06

HIGH-SPEED SWITCHING USE





APPLICATION

Motor control, Lamp control, Solenoid control DC-DC converter, etc.

MAXIMUM RATINGS (Tc = 25°C)

Symbol	Parameter	Conditions	Ratings	Unit
VDSS	Drain-source voltage	VGS = 0V	-60	V
Vgss	Gate-source voltage	VDS = 0V	±20	V
ID	Drain current		-6	А
IDM	Drain current (Pulsed)		-24	А
IDA	Avalanche drain current (Pulsed)	L = 100μH	-6	А
Is	Source current		-6	А
Ism	Source current (Pulsed)		-24	А
PD	Maximum power dissipation		30	W
Tch	Channel temperature		− 55 ~ + 150	°C
Tstg	Storage temperature		− 55 ~ + 150	°C
_	Weight	Typical value	0.26	g





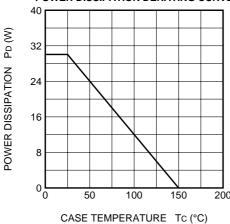
HIGH-SPEED SWITCHING USE

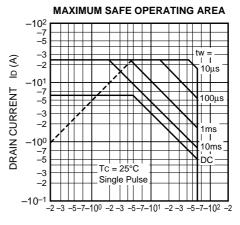
ELECTRICAL CHARACTERISTICS (Tch = 25°C)

Symbol	Parameter	Test conditions	Limits			Unit
			Min.	Тур.	Max.	Onit
V (BR) DSS	Drain-source breakdown voltage	ID = -1mA, $VGS = 0V$	-60	_	_	V
Igss	Gate-source leakage current	VGS = ±20V, VDS = 0V	_	_	±0.1	μΑ
IDSS	Drain-source leakage current	VDS = -60V, VGS = 0V	_	_	-0.1	mA
VGS (th)	Gate-source threshold voltage	ID = -1mA, $VDS = -10V$	-1.3	-1.8	-2.3	V
rDS (ON)	Drain-source on-state resistance	ID = -3A, $VGS = -10V$	_	0.16	0.21	Ω
rDS (ON)	Drain-source on-state resistance	ID = -3A, $VGS = -4V$	_	0.27	0.37	Ω
VDS (ON)	Drain-source on-state voltage	ID = -3A, $VGS = -10V$	_	-0.48	-0.63	V
yfs	Forward transfer admittance	ID = -3A, $VDS = -5V$	_	4.9	_	S
Ciss	Input capacitance	VDS = -10V, VGS = 0V, f = 1MHz	_	1040	_	pF
Coss	Output capacitance		_	171	_	pF
Crss	Reverse transfer capacitance		_	68	_	pF
td (on)	Turn-on delay time	- VDD = -30 V, ID = -3 A, VGS = -10 V, RGEN = RGS = 50 Ω	_	13	_	ns
tr	Rise time		_	10	_	ns
td (off)	Turn-off delay time		_	63	_	ns
tf	Fall time		_	31	_	ns
VsD	Source-drain voltage	Is = -3A, $VGS = 0V$	_	-1.0	-1.5	V
Rth (ch-c)	Thermal resistance	Channel to case	_	_	4.17	°C/W
trr	Reverse recovery time	Is = -6A, dis/dt = 100A/μs	_	50	_	ns

PERFORMANCE CURVES

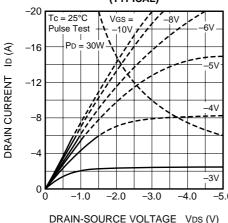
POWER DISSIPATION DERATING CURVE



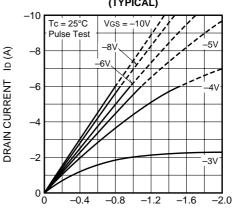


DRAIN-SOURCE VOLTAGE VDS (V)

OUTPUT CHARACTERISTICS (TYPICAL)



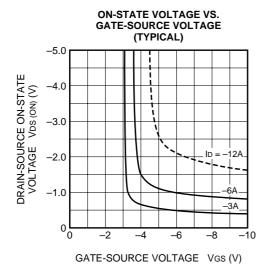
OUTPUT CHARACTERISTICS (TYPICAL)

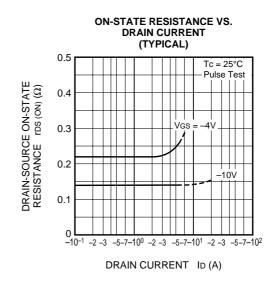


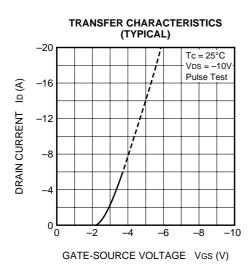
DRAIN-SOURCE VOLTAGE VDS (V)

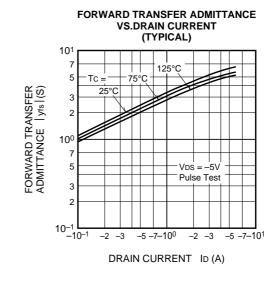


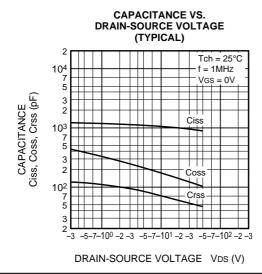
HIGH-SPEED SWITCHING USE

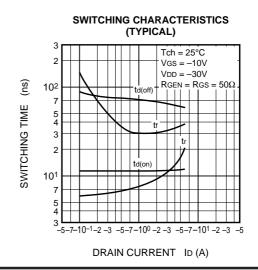














HIGH-SPEED SWITCHING USE

