# LASER DIODE NDL7401P Series

# 1 310 nm InGaAsP STRAINED MQW DC-PBH LASER DIODE COAXIAL MODULE WITH SINGLE MODE FIBER

#### DESCRIPTION

NEC

NDL7401P Series is 1 310 nm laser diode coaxial module with single mode fiber. It has a strained Multiple Quantum Well (st-MQW) structure and a built-in InGaAs monitor photo diode. It is recommended for junction and access network systems.

 $\lambda c = 1 \ 310 \ nm$ 

fc = 2.0 GHz

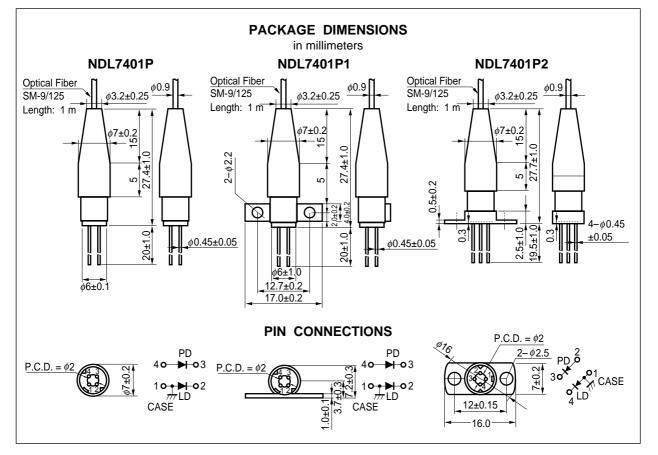
 $P_f = 2.0 \text{ mW MIN}.$ 

Ith = 10 mA TYP. @Tc = 25 °C

The series is also available in FC-PC and SC-PC connector.

#### FEATURES

- Center wavelength
- High output power from fiber
- Low threshold current
- High cut-off frequency
- InGaAs monitor PIN-PD
- Wide operating temperature range Tc = -40 to +85 °C
- Based on Bellcore TA-NWT-000983



The information in this document is subject to change without notice.

-

╈

## ORDERING INFORMATION

Part Number	Available Connector	Description
NDL7401P	Without Connector	No Flange
NDL7401PC	With FC-PC Connector	
NDL7401PD	With SC-PC Connector	
NDL7401P1	Without Connector	Flat Mount Flange
NDL7401P1C	With FC-PC Connector	
NDL7401P1D	With SC-PC Connector	
NDL7401P2	Without Connector	Vertical Flange
NDL7401P2C	With FC-PC Connector	
NDL7401P2D	With SC-PC Connector	

## ABSOLUTE MAXIMUM RATINGS (Tc = 25 °C, unless otherwise specified)

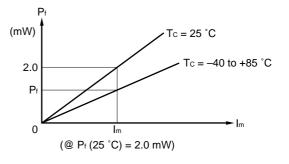
Parameter	Symbol	Ratings	Unit
Forward Current of LD	IF	lth + 50	mA
Reverse Voltage of LD	VR	2.0	V
Forward Current of PD	IF	10	mA
Reverse Voltage of PD	VR	20	V
Operating Case Temperature	Tc	-40 to +85	°C
Storage Temperature	Tstg	-40 to +85	°C
Lead Soldering Temperature (10 s)	Tsld	260	°C

★

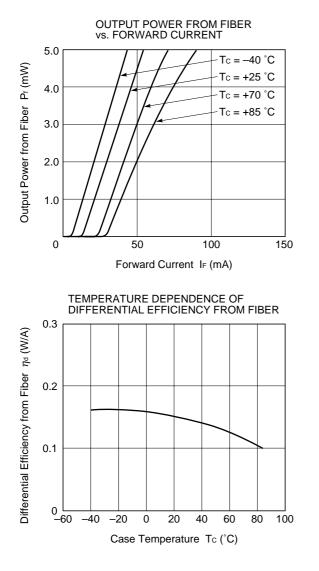
# ELECTRO-OPTICAL CHARACTERISTICS (Tc = 25 °C, unless otherwise specified)

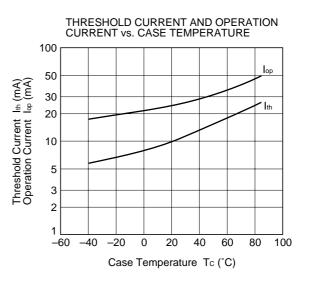
Parameter	Symbol	Conditions	MIN.	TYP.	MAX.	Unit
Operating Voltage	Vop	Pf = 2.0 mW		1.1	1.3	V
Threshold Current	Ith			10	25	mA
		Tc = 85 °C		25	50	
Modulation Current	Imod	P <sub>f</sub> = 2.0 mW		15	20	mA
Differential Efficiency from Fiber	$\eta_{ ext{d}}$		0.100	0.150		W/A
		Tc = 85 °C	0.075	0.100		
Center Emission Wavelength	λς	Pf = 2.0 mW, RMS (-20 dB)	1 290	1 310	1 330	nm
		Tc = −40 to +85 °C	1 260		1 360	
Temperature Dependence of Center Emission Wavelength	Δλ/ΔΤ	Tc = −40 to +85 °C		0.4	0.5	nm/°C
Spectral Width	σ	P <sub>f</sub> = 2.0 mW, RMS (-20 dB)		1.3	2.5	nm
		Tc = 85 °C		1.5	4.0	
Rise Time	tr	10 to 90 %		0.2	0.5	ns
Fall Time	tr	90 to 10 %		0.3	0.5	ns
Monitor Current	Im	$V_R = 5 V, P_f = 2.0 mW$	100	700		μA
Monitor Dark Current	lo	V <sub>R</sub> = 5 V		0.1	10	nA
Tracking Error	γ <sup>*1</sup>	$I_m$ = const., Tc = -40 to +85 °C			1.0	dB

\*1 
$$\gamma = \left| 10 \log \frac{P_f}{2.0 \text{ mW}} \right|$$

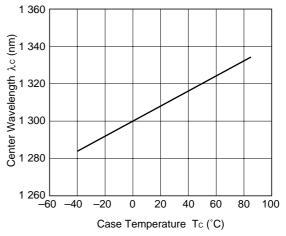


#### **★** TYPICAL CHARACTERISTICS ( $T_c = -40$ to +85 °C)



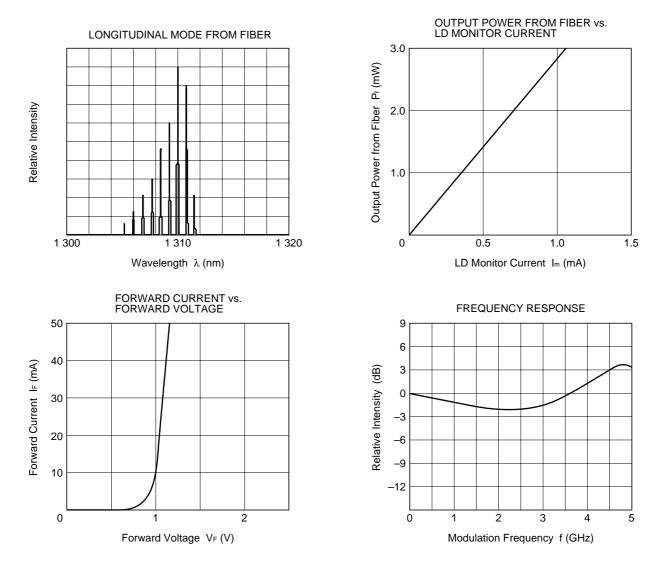






★

## TYPICAL CHARACTERISTICS (Tc = 25 °C)



## 1.3 $\mu m$ FABRY-PEROT DC-PBH LASER DIODE FAMILY

Package	Part Number	Remarks
¢5.6 mm Small Can	NDL7001	With monitor photo diode
¢5.6 mm Small Can with Lens	NDL7001L	With monitor photo diode
4-pin Coaxial Module with SMF	NDL7401P Series NDL7408P Series	Without TEC With monitor photo diode


## REFERENCE

Document Name	Document No.
NEC semiconductor device reliability/quality control system	LEI-1201
Quality grades on NEC semiconductor devices	IEI-1209
Semiconductor device mounting technology manual	C10535E
Guide to quality assurance for semiconductor devices	MEI-1202
Semiconductor selection guide	X10679E

[MEMO]

## CAUTION

Within this device there exists GaAs (Gallium Arsenide) material which is a harmful substance if ingested. Please do not under any circumstances break the hermetic seal.



The export of this product from Japan is prohibited without governmental license. To export or re-export this product from a country other than Japan may also be prohibited without a license from that country. Please call an NEC sales representative.

No part of this document may be copied or reproduced in any form or by any means without the prior written consent of NEC Corporation. NEC Corporation assumes no responsibility for any errors which may appear in this document.

NEC Corporation does not assume any liability for infringement of patents, copyrights or other intellectual property rights of third parties by or arising from use of a device described herein or any other liability arising from use of such device. No license, either express, implied or otherwise, is granted under any patents, copyrights or other intellectual property rights of NEC Corporation or others.

While NEC Corporation has been making continuous effort to enhance the reliability of its semiconductor devices, the possibility of defects cannot be eliminated entirely. To minimize risks of damage or injury to persons or property arising from a defect in an NEC semiconductor device, customer must incorporate sufficient safety measures in its design, such as redundancy, fire-containment, and anti-failure features.

NEC devices are classified into the following three quality grades:

"Standard", "Special", and "Specific". The Specific quality grade applies only to devices developed based on a customer designated "quality assurance program" for a specific application. The recommended applications of a device depend on its quality grade, as indicated below. Customers must check the quality grade of each device before using it in a particular application.

- Standard: Computers, office equipment, communications equipment, test and measurement equipment, audio and visual equipment, home electronic appliances, machine tools, personal electronic equipment and industrial robots
- Special: Transportation equipment (automobiles, trains, ships, etc.), traffic control systems, anti-disaster systems, anti-crime systems, safety equipment and medical equipment (not specifically designed for life support)
- Specific: Aircrafts, aerospace equipment, submersible repeaters, nuclear reactor control systems, life support systems or medical equipment for life support, etc.

The quality grade of NEC devices in "Standard" unless otherwise specified in NEC's Data Sheets or Data Books. If customers intend to use NEC devices for applications other than those specified for Standard quality grade, they should contact NEC Sales Representative in advance.

Anti-radioactive design is not implemented in this product.

M4 94.11