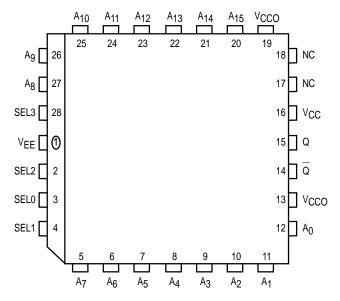
# 16:1 Multiplexer

The MC10E/100E164 is a 16:1 multiplexer with a differential output. The select inputs (SEL0, 1, 2, 3) control which one of the sixteen data inputs (A0 – A15) is propagated to the output.

Special attention to the design layout results in a typical skew between the 16 inputs of only 50ps.

- 850ps Data Input to Output
- Differential Output
- Extended 100E V<sub>EE</sub> Range of − 4.2V to − 5.46V
- Internal 75kΩ Input Pulldown Resistors

### Pinout: 28-Lead PLCC (Top View)



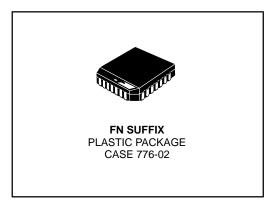
\* All V<sub>CC</sub> and V<sub>CCO</sub> pins are tied together on the die.

#### **PIN NAMES**

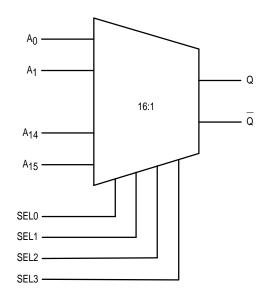
Pin	Function
A <sub>0</sub> - A <sub>15</sub>	Data Inputs
SE <u>L[</u> 0:3]	Select Inputs
Q, Q	Output

# MC10E164 MC100E164

## **16:1 MULTIPLEXER**



### **LOGIC DIAGRAM**



MOTOROLA

12/93

© Motorola, Inc. 1996 REV 2

## **DC CHARACTERISTICS** (VEE = VEE(min) to VEE(max); VCC = VCCO = GND)

		0°C		25°C		85°C						
Symbol	Characteristic	min	typ	max	min	typ	max	min	typ	max	Unit	Condition
lН	Input HIGH Current			150			150			150	μΑ	
IEE	Power Supply Current										mΑ	
	10E		59	71		59	71		59	71		
	100E		59	71		59	71		68	81		

## **AC CHARACTERISTICS** ( $V_{EE} = V_{EE}(min)$ to $V_{EE}(max)$ ; $V_{CC} = V_{CCO} = GND$ )

		0°C		25°C		85°C						
Symbol	Characteristic	min	typ	max	min	typ	max	min	typ	max	Unit	Condition
tPLH	Propagation Delay to Output										ps	
tPHL	A Input	350	600	850	350	600	850	350	600	850		
	SEL0	500	700	900	500	700	900	500	700	900		
	SEL1	400	675	900	400	675	900	400	675	900		
	SEL2	400	675	900	400	675	900	400	675	900	l	
	SEL3	400	550	700	400	550	700	400	550	700		
<sup>t</sup> SKEW	Within Device Skew		50			50			50		ps	1
t <sub>r</sub>	Rise/Fall Times										ps	
t <sub>f</sub>	20 - 80%	275	400	550	275	400	550	275	400	550		

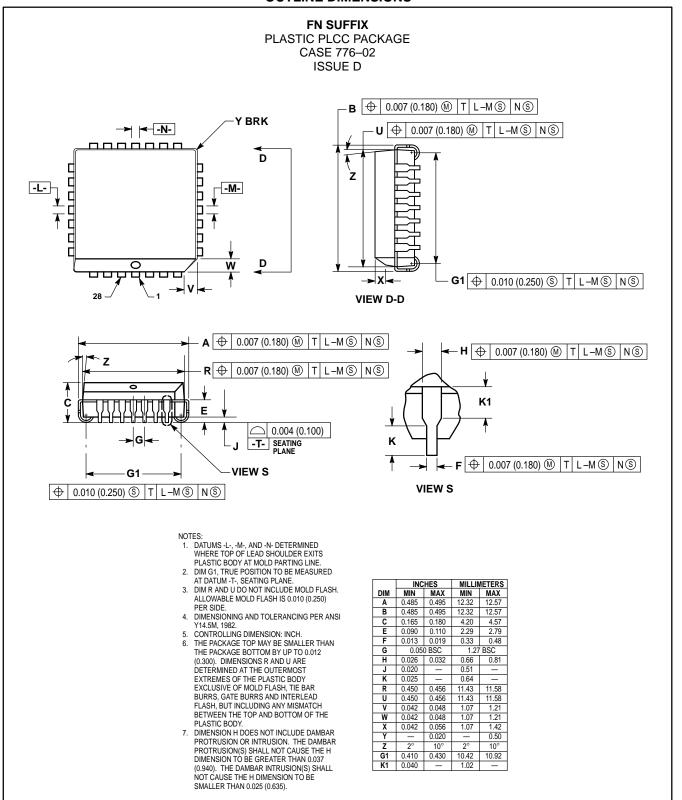
<sup>1.</sup> Within Device skew is defined as the difference in the A to Q delay between the 16 different A inputs.

### **FUNCTION TABLE**

SEL3	SEL2	SEL1	SEL0	Data
L	L	L	L	A0
L	L	L	Н	A1
L	L	Н	L	A2
L	L	Н	Н	А3
L	Н	L	L	A4
L	Н	L	Н	A5
L	Н	Н	L	A6
L	Н	Н	Н	A7
Н	L	L	L	A8
Н	L	L	Н	A9
Н	L	Н	L	A10
Н	L	Н	Н	A11
Н	Н	L	L	A12
Н	Н	L	Н	A13
Н	Н	Н	L	A14
Н	Н	Н	Н	A15

MOTOROLA 2–2

### **OUTLINE DIMENSIONS**



#### MC10E164 MC100E164

Motorola reserves the right to make changes without further notice to any products herein. Motorola makes no warranty, representation or guarantee regarding the suitability of its products for any particular purpose, nor does Motorola assume any liability arising out of the application or use of any product or circuit, and specifically disclaims any and all liability, including without limitation consequential or incidental damages. "Typical" parameters which may be provided in Motorola data sheets and/or specifications can and do vary in different applications and actual performance may vary over time. All operating parameters, including "Typicals" must be validated for each customer application by customer's technical experts. Motorola does not convey any license under its patent rights nor the rights of others. Motorola products are not designed, intended, or authorized for use as components in systems intended for surgical implant into the body, or other applications intended to support or sustain life, or for any other application in which the failure of the Motorola product could create a situation where personal injury or death may occur. Should Buyer purchase or use Motorola products for any such unintended or unauthorized application, Buyer shall indemnify and hold Motorola and its officers, employees, subsidiaries, affiliates, and distributors harmless against all claims, costs, damages, and expenses, and reasonable attorney fees arising out of, directly or indirectly, any claim of personal injury or death associated with such unintended or unauthorized use, even if such claim alleges that Motorola was negligent regarding the design or manufacture of the part. Motorola and was negligent regarding the design or manufacture of the part. Motorola and are registered trademarks of Motorola, Inc. is an Equal Opportunity/Affirmative Action Employer.

#### How to reach us:

**USA/EUROPE/Locations Not Listed**: Motorola Literature Distribution; P.O. Box 20912; Phoenix, Arizona 85036. 1–800–441–2447 or 602–303–5454

**MFAX**: RMFAX0@email.sps.mot.com – TOUCHTONE 602–244–6609 **INTERNET**: http://Design=NET.com

JAPAN: Nippon Motorola Ltd.; Tatsumi–SPD–JLDC, 6F Seibu–Butsuryu–Center, 3–14–2 Tatsumi Koto–Ku, Tokyo 135, Japan. 03–81–3521–8315

ASIA/PACIFIC: Motorola Semiconductors H.K. Ltd.; 8B Tai Ping Industrial Park, 51 Ting Kok Road, Tai Po, N.T., Hong Kong. 852–26629298



