BYQ28X series

GENERAL DESCRIPTION

Glass passivated dual epitaxial rectifier diodes in a full pack plastic envelope, featuring low forward voltage drop, ultra-fast recovery times and soft recovery characteristic. They are intended for use in switched mode power supplies and high frequency circuits in general where low conduction and switching losses are essential.

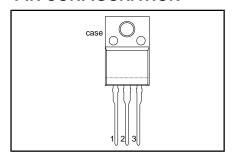
QUICK REFERENCE DATA

SYMBOL	PARAMETER	MAX.	MAX.	MAX.	UNIT
V _{RRM}	BYQ28X- Repetitive peak reverse voltage	100 100	150 150	200 200	V
V _F I _{O(AV)}	Forward voltage Output current (both	0.895 10	0.895 10	0.895 10	V A
t _{rr}	diodes conducting) Reverse recovery time	25	25	25	ns

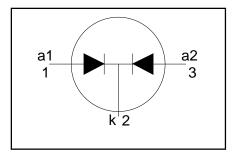
PINNING - SOT186A

PIN	DESCRIPTION
1	anode 1 (a)
2	cathode (k)
3	anode 2 (a)
case	isolated

PIN CONFIGURATION



SYMBOL



LIMITING VALUES

Limiting values in accordance with the Absolute Maximum System (IEC 134).

SYMBOL	PARAMETER	CONDITIONS	MIN.		MAX.		UNIT
V _{RRM} V _{RWM} V _R	Repetitive peak reverse voltage Crest working reverse voltage Continuous reverse voltage			-100 100 100 100	-150 150 150 150	-200 200 200 200	>>>
I _{O(AV)}	Output current (both diodes conducting) ²	square wave δ = 0.5; $T_{hs} \le 92$ °C sinusoidal	-		10 9		A A
I _{O(RMS)} I _{FRM}	RMS forward current Repetitive peak forward current per diode	a = 1.57; $T_{hs} \le 95$ °C t = 25 μs ; $\delta = 0.5$; $T_{hs} \le 92$ °C	- -		14 10		A A
I _{FSM}	Non-repetitive peak forward current per diode	t = 10 ms t = 8.3 ms sinusoidal; with reapplied	-		50 55		A A
I ² t T _{stg} T _j	I ² t for fusing Storage temperature Operating junction temperature	$V_{RWM(max)}$ t = 10 ms	- -40 -		12.5 150 150		A ² s °C °C

¹ $T_{hs} \le 148$ °C for thermal stability.

² Neglecting switching and reverse current losses

Philips Semiconductors Product specification

Rectifier diodes ultrafast

BYQ28X series

ISOLATION LIMITING VALUE & CHARACTERISTIC

 T_{hs} = 25 °C unless otherwise specified

SYMBOL	PARAMETER	CONDITIONS	MIN.	TYP.	MAX.	UNIT
V _{isol}	R.M.S. isolation voltage from all three terminals to external heatsink	f = 50-60 Hz; sinusoidal waveform; R.H. ≤ 65%; clean and dustfree	. 1		2500	V
C _{isol}	Capacitance from T2 to external heatsink	f = 1 MHz	1	10	-	pF

THERMAL RESISTANCES

SYMBOL	PARAMETER	CONDITIONS	MIN.	TYP.	MAX.	UNIT
R _{th j-hs}	heatsink	with heatsink compound without heatsink compound		-	5.7 6.7	K/W K/W
K _{th j-a}	Thermal resistance junction to ambient	in free air	-	55	-	K/W

STATIC CHARACTERISTICS

T_i = 25 °C unless otherwise stated

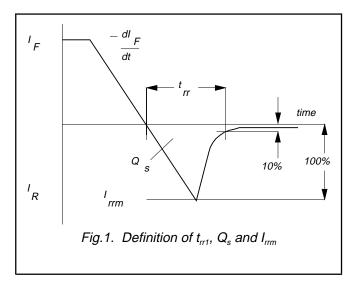
SYMBOL	PARAMETER	CONDITIONS	MIN.	TYP.	MAX.	UNIT
V_{F}	Forward voltage (per diode)	$I_F = 5 \text{ A}; T_i = 150^{\circ}\text{C}$	-	0.80	0.895	٧
	- "	$I_F = 5 \text{ A}$	-	0.95	1.10	V
		$I_{\rm F} = 10 \text{ A}$	-	1.10	1.25	V
I _R	Reverse current (per diode)	$\dot{V}_R = V_{RWM}$; $T_i = 100 ^{\circ}C$	-	0.1	0.2	mΑ
	,	$V_R = V_{RWM}$	-	2	10	μΑ

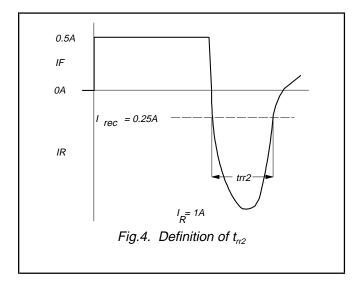
DYNAMIC CHARACTERISTICS

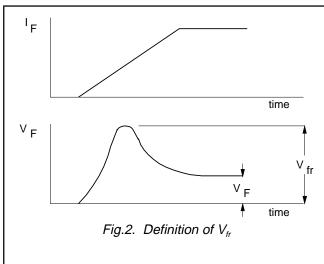
T_i = 25 °C unless otherwise stated

SYMBOL	PARAMETER	CONDITIONS	MIN.	TYP.	MAX.	UNIT
Q_s	Reverse recovery charge (per diode)	$I_F = 2 \text{ A}; V_R \ge 30 \text{ V}; -dI_F/dt = 20 \text{ A}/\mu\text{s}$	-	4	9	nC
t _{rr1}	Reverse recovery time (per diode)	$I_F = 1 \text{ A}; V_R \ge 30 \text{ V};$ - $dI_F/dt = 100 \text{ A/}\mu\text{s}$	-	15	25	ns
t _{rr2}	Reverse recovery time (per diode)	$I_F = 0.5 \text{ A to } I_R = 1 \text{ A}; I_{rec} = 0.25 \text{ A}$	-	10	20	ns
V_{fr}	Forward recovery voltage (per diode)	$I_F = 1 \text{ A}; dI_F/dt = 10 \text{ A/}\mu\text{s}$	-	1	-	V

BYQ28X series







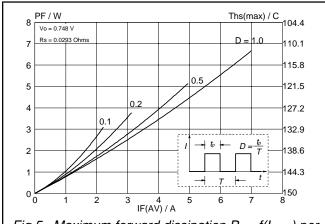
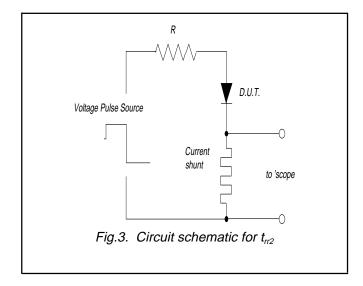


Fig.5. Maximum forward dissipation $P_F = f(I_{F(AV)})$ per diode; square current waveform where $I_{F(AV)} = I_{F(RMS)} \times \sqrt{D}$.



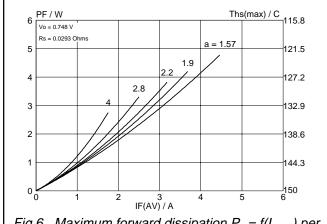
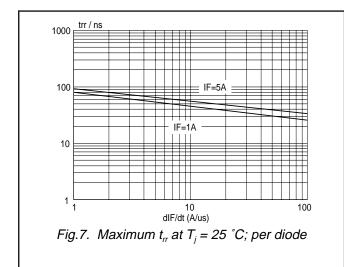
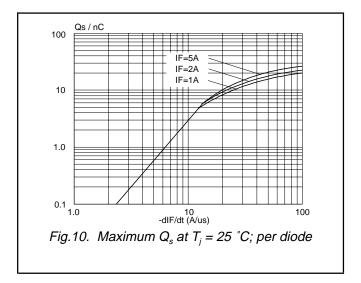
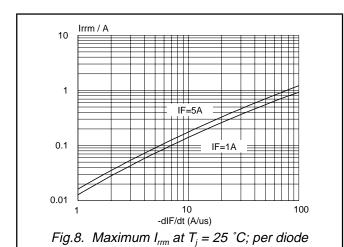


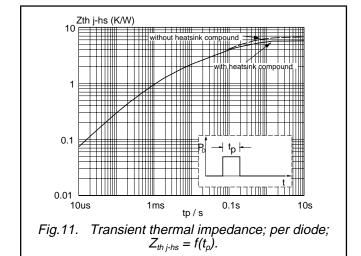
Fig.6. Maximum forward dissipation $P_F = f(I_{F(AV)})$ per diode; sinusoidal current waveform where a = form factor $= I_{F(RMS)} / I_{F(AV)}$.

BYQ28X series









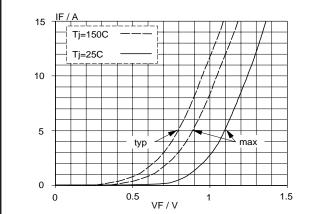
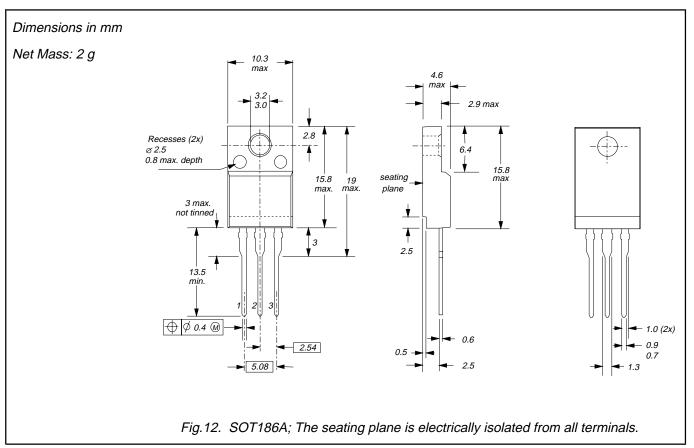


Fig.9. Typical and maximum forward characteristic $I_F = f(V_F)$; parameter T_j

BYQ28X series

MECHANICAL DATA



- Refer to mounting instructions for F-pack envelopes.
 Epoxy meets UL94 V0 at 1/8".

BYQ28X series

DEFINITIONS

Data sheet status					
Objective specification	This data sheet contains target or goal specifications for product development.				
Preliminary specification	This data sheet contains preliminary data; supplementary data may be published later.				
Product specification	This data sheet contains final product specifications.				
Product specification	This data sheet contains final product specifications.				

Limiting values

Limiting values are given in accordance with the Absolute Maximum Rating System (IEC 134). Stress above one or more of the limiting values may cause permanent damage to the device. These are stress ratings only and operation of the device at these or at any other conditions above those given in the Characteristics sections of this specification is not implied. Exposure to limiting values for extended periods may affect device reliability.

Application information

Where application information is given, it is advisory and does not form part of the specification.

© Philips Electronics N.V. 1997

All rights are reserved. Reproduction in whole or in part is prohibited without the prior written consent of the copyright owner.

The information presented in this document does not form part of any quotation or contract, it is believed to be accurate and reliable and may be changed without notice. No liability will be accepted by the publisher for any consequence of its use. Publication thereof does not convey nor imply any license under patent or other industrial or intellectual property rights.

LIFE SUPPORT APPLICATIONS

These products are not designed for use in life support appliances, devices or systems where malfunction of these products can be reasonably expected to result in personal injury. Philips customers using or selling these products for use in such applications do so at their own risk and agree to fully indemnify Philips for any damages resulting from such improper use or sale.