

FM4001 THRU FM4007

SURFACE MOUNT GLASS PASSIVATED SILICON RECTIFIER VOLTAGE RANGE 50 to 1000 Volts CURRENT 1.0 Ampere

FEATURES

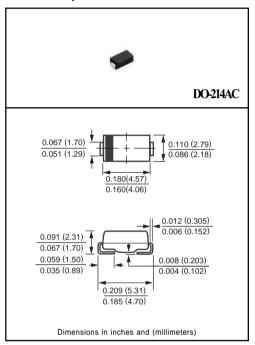
- * Glass passivated device
- * Ideal for surface mounted applications
- * Low leakage current
- * Metallurgically bonded construction
- * Mounting position: Any * Weight: 0.057 gram

MECHANICAL DATA

* Epoxy: Device has UL flammability classification 94V-0

MAXIMUM RATINGS AND ELECTRICAL CHARACTERISTICS

Ratings at 25 °C ambient temperature unless otherwise specified. Single phase, half wave, 60 Hz, resistive or inductive load. For capacitive load, derate current by 20%.



MAXIMUM RATINGS (At TA = 25°C unless otherwise noted)

RATINGS	SYMBOL	FM4001	FM4002	FM4003	FM4004	FM4005	FM4006	FM4007	UNITS
Maximum Recurrent Peak Reverse Voltage	VRRM	50	100	200	400	600	800	1000	Volts
Maximum RMS Voltage	VRMS	35	70	140	280	420	560	700	Volts
Maximum DC Blocking Voltage	VDC	50	100	200	400	600	800	1000	Volts
Maximum Average Forward Rectified Current at TA = 75°C	lo	1.0						Amps	
Peak Forward Surge Current IFM(surge): 8.3 ms single half sine-wave superimposed on rated load (JEDEC method)	IFSM	30						Amps	
Maximum Thermal Resistance	(Note 2) RθJL	60							°C/W
	(Note 3) RθJA	100							°C/W
Typical Junction Capacitance (Note 1)	CJ	15							pF
Operating and Storage Temperature Range	TJ, TSTG	-65 to + 175							٥C

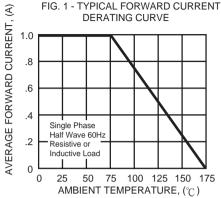
ELECTRICAL CHARACTERISTICS (At TA = 25°C unless otherwise noted)

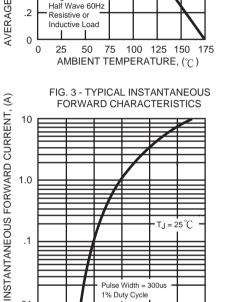
CHARACTERISTICS		SYMBOL	FM4001	FM4002	FM4003	FM4004	FM4005	FM4006	FM4007	UNITS
Maximum Forward Voltage at 1.0A DC		VF	1.1							Volts
Maximum Full Load Reverse Current, Full cycle Average at TA=75°C		In.	30							uAmps
Maximum DC Average Reverse Current at	@TA = 25°C	IR IR	5.0							uAmps
Rated DC Blocking Voltage	@TA = 125°C		50						uAmps	

NOTES: 1. Measured at 1.0 MHz and applied average voltage of 4.0VDC

- 2. Thermal resistance junction to terminal 6.0mm² coppeer pads to each terminal.
- 3. Thermal resistance junction to ambient, 6.0mm² coppeer pads to each terminal.

RATING AND CHARACTERISTIC CURVES (FM4001 THRU FM4007)





.1

TJ = 25 ℃

Pulse Width = 300us 1% Duty Cycle

INSTANTANEOUS FORWARD VOLTAGE, (V)

1.2

