

# SURFACE MOUNT SCHOTTKY BARRIER RECTIFIER

VOLTAGE RANGE 20 to 40 Volts CURRENT 3.0 Amperes

### FEATURES

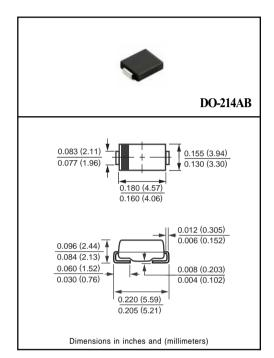
- \* Ideal for surface mounted applications
- \* Low leakage current
- \* Metallurgically bonded construction
- \* Mounting position: Any
- \* Weight: 0.24 gram

### **MECHANICAL DATA**

\* Epoxy: Device has UL flammability classification 94V-O



Ratings at 25 °C ambient temperature unless otherwise specified. Single phase, half wave, 60 Hz, resistive or inductive load. For capacitive load, derate current by 20%.



#### MAXIMUM RATINGS (At TA = 25°C unless otherwise noted)

RATINGS	SYMBOL	FM5820	FM5821	FM5822	UNITS
Maximum Recurrent Peak Reverse Voltage	Vrrm	20	30	40	Volts
Maximum RMS Voltage	Vrms	14	21	28	Volts
Maximum DC Blocking Voltage	VDC	20	30	40	Volts
Maximum Average Forward Rectified Current at Derating Lead Temperature	ю	3.0			Amps
Peak Forward Surge Current 8.3 ms single half sine-wave superimposed on rated load (JEDEC method)	Іғѕм		Amps		
Typical Thermal Resistance (Note 1)	RθJA	25			°C/W
Typical Junction Capacitance (Note 2)	CJ	200			pF
Operating Temperature Range	TJ	-55 to + 125 -55 to + 150		٥C	
Storage Temperature Range	Тѕтс	-55 to + 150			°C

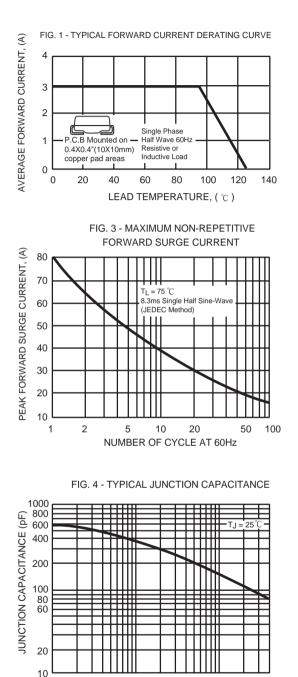
#### ELECTRICAL CHARACTERISTICS (At TA = 25°C unless otherwise noted)

CHARACTERISTICS		SYMBOL	FM5820	FM5821	FM5822	UNITS
Maximum Instantaneous Forward Voltage at 3.0A DC		Vf	.475	.5	.525	Volts
Maximum Average Reverse Current	@TA = 25°C	IR	2.0			mAmps
at Rated DC Blocking Voltage	@Ta = 100°C	л		mAmps		

NOTES: 1. Thermal Resistance (Junction to Ambient).

2. Measured at 1 MHz and applied reverse voltage of 4.0 volts.

## RATING AND CHARACTERISTIC CURVES (FM5820 THRU FM5822)



.1

.4

1.0

4

REVERSE VOLTAGE, (V)

10

40

FIG. 2 - TYPICAL REVERSE CHARACTERISTICS

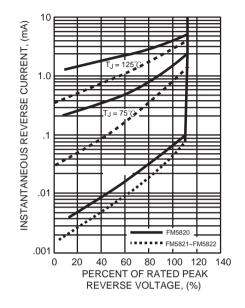


FIG. 5 - TYPICAL INSTANTANEOUS FORWARD CHARACTERISTICS

