Color image sensor head (300dpi) IA3008-CB20A

The IA3008-CB20A is a color image sensor head that uses LED chips of the three colors red, green, and blue. Through the use of ROHM's further improvements in optical technologies and LSI circuit designing, the IA3008-CB20A provides excellent color reproducibility and noise resistance and has taken its place as the industry's highest level compact and lightweight image sensor head.

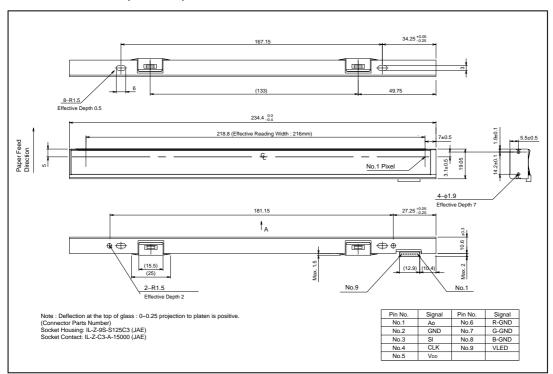
Applications

Color scanners Multi-function printers (MFPs) Image scanning devices

Features

- 1) Each sensor IC is equipped with a built-in amplifier for greatly increased noise resistance.
- 2) Red, green, and blue LED chips are used for the light source to obtain excellent color reproducibility.
- 3) Uses a single power supply operational amplifier. Operation requires only a single 5V power supply.
- 4) Uses a ceramic board as the base board for excellent dimensional stability, and excellent stability in optical characteristics.

External dimensions (Units : mm)





Characteristics

Parameter	Symbol	Тур.	Unit
Effective scanning width	-	218.8	mm
Primary scan dot density	_	300	dpi
Total dot number	_	2584	dots
Power supply voltage	V _{DD}	5	V
Scanning speed	SLT	4.5	ms / line
Clock frequency	CLK	3	MHz
Maximum dynamic range	VR Max.	0.5	V
Minimum dynamic range	VR Min.	0.25	V
Dark output	Vod	1.0±0.1	mV
Operating temperature	_	5~45	°C

Pin assignments

No.	Circuit	1/0	Functions
1	Ao	0	Analog output
2	GND	- 1	Ground
3	SI	ı	Serial-in
4	CLK	ı	Clock
5	VDD	ı	Power supply
6	R-GND	ı	LED red ground
7	G-GND	ı	LED green ground
8	B-GND	- 1	LED blue ground
9	VLED	I	LED power supply

Timing chart

(a) CLK Timing Chart

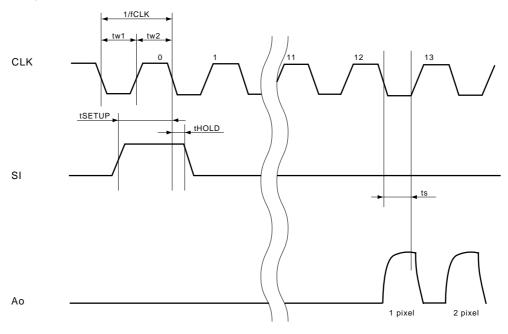
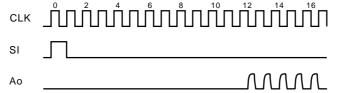


Fig.1

(b) Data Output Timing Chart

After turning on the SI pulse, the analog output shape starts from the setting down point of 12CLK pulse.



Note) The CLK section area which is over the effective pixel numbers (Output blank part) cannot be used as the analog Output standard level.

●Equivalent circuit

