

Universal LED in ø 3 mm Tinted Diffused Package

Color	Туре	Technology	Angle of Half Intensity ±φ
Red	TLUR44	GaAsP on GaAs	30°

Features

- For DC and pulse operation
- Luminous intensity categorized
- Standard ø 3 mm (T-1) package

Applications

General indicating and lighting purposes

Absolute Maximum Ratings

 T_{amb} = 25°C, unless otherwise specified TLUR44...

Parameter	Test Conditions	Symbol	Value	Unit
Reverse voltage		V_R	6	V
DC forward current		I _F	50	mA
Surge forward current	t _p ≤ 10 μs	I _{FSM}	1	Α
Power dissipation	T _{amb} ≤ 60°C	P _V	100	mW
Junction temperature		T _i	100	°C
Storage temperature range		T _{stq}	-55 to +100	°C
Soldering temperature	$t \le 5$ s, 2 mm from body	T _{sd}	260	°C
Thermal resistance junction/ambient		R_{thJA}	400	K/W

Optical and Electrical Characteristics

T_{amb} = 25°C, unless otherwise specified

Red (TLUR44..)

Parameter	Test Conditions	Type	Symbol	Min	Тур	Max	Unit
Luminous intensity	$I_F = 10 \text{ mA}, I_{Vmin}/I_{Vmax} \ge 0.5$	TLUR4400	I _V	0.4	8.0		mcd
		TLUR4401	I _V	1		5	mcd
Dominant wavelength	I _F = 10 mA		λ_{d}		645		nm
Peak wavelength	I _F = 10 mA		λ_{p}		660		nm
Angle of half intensity	I _F = 10 mA		φ		±30		deg
Forward voltage	I _F = 20 mA		V _F		1.6	2	V
Reverse voltage	$I_R = 10 \mu A$		V_R	6	15		V
Junction capacitance	$V_R = 0$, $f = 1$ MHz		Cj		50		pF

VISHAY

Typical Characteristics $(T_{amb} = 25^{\circ}C, unless otherwise specified)$

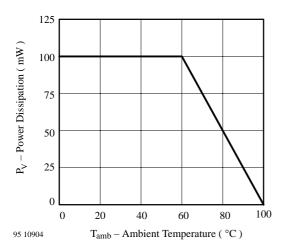


Figure 1 Power Dissipation vs. Ambient Temperature

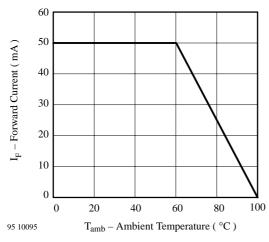


Figure 2 Forward Current vs. Ambient Temperature

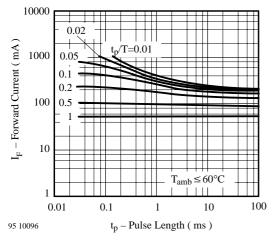


Figure 3 Forward Current vs. Pulse Length

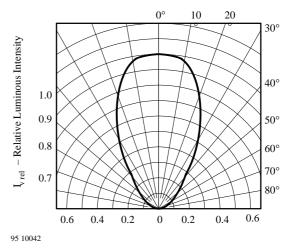


Figure 4 Rel. Luminous Intensity vs.
Angular Displacement

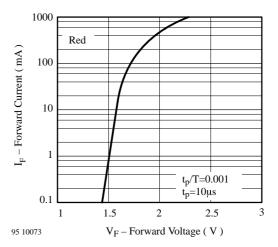


Figure 5 Forward Current vs. Forward Voltage

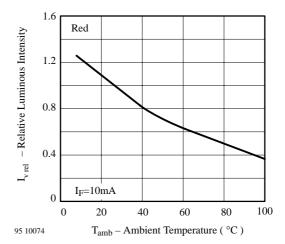


Figure 6 Rel. Luminous Intensity vs. Ambient Temperature





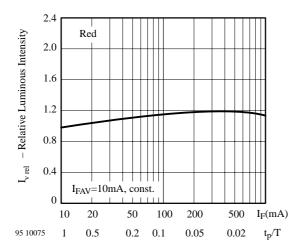
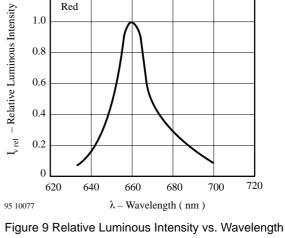


Figure 7 Rel. Lumin. Intensity vs. Forw. Current/Duty Cycle



1.2

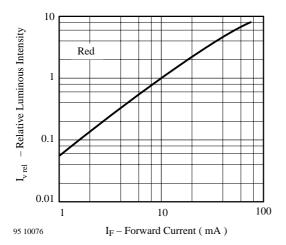
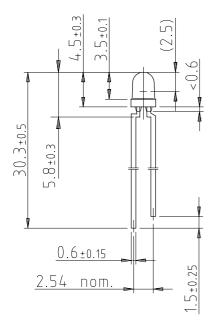


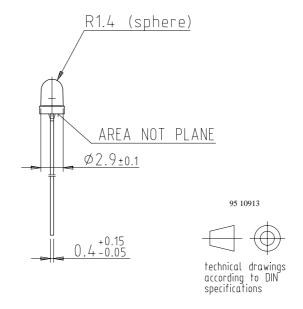
Figure 8 Relative Luminous Intensity vs. Forward Current

VISHAY

Dimensions in mm









Ozone Depleting Substances Policy Statement

It is the policy of Vishay Semiconductor GmbH to

- 1. Meet all present and future national and international statutory requirements.
- 2. Regularly and continuously improve the performance of our products, processes, distribution and operating systems with respect to their impact on the health and safety of our employees and the public, as well as their impact on the environment.

It is particular concern to control or eliminate releases of those substances into the atmosphere which are known as ozone depleting substances (ODSs).

The Montreal Protocol (1987) and its London Amendments (1990) intend to severely restrict the use of ODSs and forbid their use within the next ten years. Various national and international initiatives are pressing for an earlier ban on these substances.

Vishay Semiconductor GmbH has been able to use its policy of continuous improvements to eliminate the use of ODSs listed in the following documents.

- 1. Annex A, B and list of transitional substances of the Montreal Protocol and the London Amendments respectively
- 2. Class I and II ozone depleting substances in the Clean Air Act Amendments of 1990 by the Environmental Protection Agency (EPA) in the USA
- 3. Council Decision 88/540/EEC and 91/690/EEC Annex A, B and C (transitional substances) respectively.

Vishay Semiconductor GmbH can certify that our semiconductors are not manufactured with ozone depleting substances and do not contain such substances.

We reserve the right to make changes to improve technical design and may do so without further notice. Parameters can vary in different applications. All operating parameters must be validated for each customer application by the customer. Should the buyer use Vishay-Telefunken products for any unintended or unauthorized application, the buyer shall indemnify Vishay-Telefunken against all claims, costs, damages, and expenses, arising out of, directly or indirectly, any claim of personal damage, injury or death associated with such unintended or unauthorized use.

Vishay Semiconductor GmbH, P.O.B. 3535, D-74025 Heilbronn, Germany Telephone: 49 (0)7131 67 2831, Fax number: 49 (0)7131 67 2423