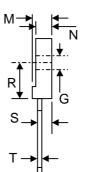


KBJ10A - KBJ10M

10A BRIDGE RECTIFIER

Features

- **Diffused Junction**
- Low Forward Voltage Drop
- **High Current Capability**
- High Reliability
- High Surge Current Capability
- Ideal for Printed Circuit Boards



KBJ-4					
Dim	Min	Max			
Α	24.7	25.3			
В	14.7 15.3				
С	_	4.0			
D	17.0	18.0			
Е	3.3	3.7			
G	3.1Ø	3.4Ø			
Н	1.05	1.45			
J	1.7	2.1			
K	0.9	1.1			
L	1.5	1.9			
M	4.8	5.16			
N	3.8	4.4			
Р	7.3	7.7			
R	9.3	9.7			
S	3.4	3.9			
T	0.6	0.8			
All Dimensions in mm					

Mechanical Data

Case: Molded Plastic

Terminals: Plated Leads Solderable per MIL-STD-202, Method 208

Polarity: As Marked on Body

Weight: 4.0 grams (approx.)

Mounting Position: Any

Marking: Type Number

Maximum Ratings and Electrical Characteristics @TA=25°C unless otherwise specified

Single Phase, half wave, 60Hz, resistive or inductive load. For capacitive load, derate current by 20%.

Characteristic	Symbol	KBJ10A	KBJ10B	KBJ10D	KBJ10G	KBJ10J	KBJ10K	KBJ10M	Unit
Peak Repetitive Reverse Voltage Working Peak Reverse Voltage DC Blocking Voltage	VRRM VRWM VR	50	100	200	400	600	800	1000	V
RMS Reverse Voltage	VR(RMS)	35	70	140	280	420	560	700	V
Average Rectified Output Current $@T_C = 100^{\circ}C$ $@T_A = 25^{\circ}C$	lo	10 3.0						Α	
Non-Repetitive Peak Forward Surge Current 8.3ms Single half sine-wave superimposed on rated load (JEDEC Method)	IFSM	170					А		
I ² t Rating for Fusing (t < 8.35ms)	l²t	120						A ² s	
Forward Voltage (per diode) @I _F = 5.0A	VFM	1.05						V	
Peak Reverse Current $@T_A = 25^{\circ}C$ At Rated DC Blocking Voltage $@T_C = 100^{\circ}C$	lR	5.0 500					μA		
Typical Thermal Resistance (Note 1)	R_{θ} JC	2.5					°C/W		
Operating and Storage Temperature Range	Tj, TSTG	-55 to +150					°C		

Note: 1. Thermal resistance junction to case, mounted on 150 x 150 x 1.6mm thick Cu plate heatsink.

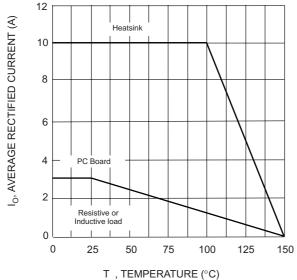


Fig. 1 Forward Current Derating Curve

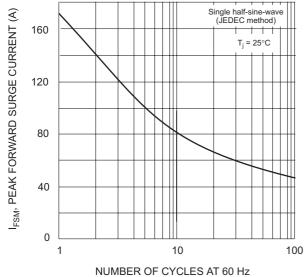


Fig. 3 Maximum Non-Repetitive Surge Current

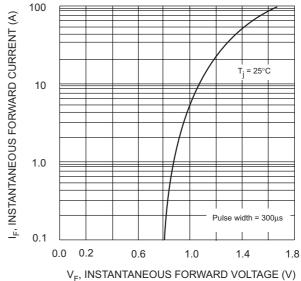
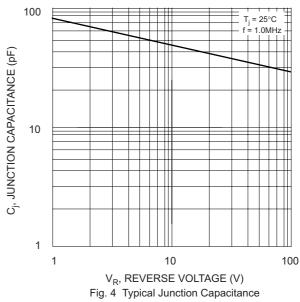


Fig. 2 Typical Fwd Characteristics, per element



ORDERING INFORMATION

Product No.	Package Type	Shipping Quantity
KBJ10A	SIL Bridge	25 Units/Tube
KBJ10B	SIL Bridge	25 Units/Tube
KBJ10D	SIL Bridge	25 Units/Tube
KBJ10G	SIL Bridge	25 Units/Tube
KBJ10J	SIL Bridge	25 Units/Tube
KBJ10K	SIL Bridge	25 Units/Tube
KBJ10M	SIL Bridge	25 Units/Tube

Shipping quantity given is for minimum packing quantity only. For minimum order quantity, please consult the Sales Department.

Won-Top Electronics Co., Ltd (WTE) has checked all information carefully and believes it to be correct and accurate. However, WTE cannot assume any responsibility for inaccuracies. Furthermore, this information does not give the purchaser of semiconductor devices any license under patent rights to manufacturer. WTE reserves the right to change any or all information herein without further notice.

WARNING: DO NOT USE IN LIFE SUPPORT EQUIPMENT. WTE power semiconductor products are not authorized for use as critical components in life support devices or systems without the express written approval.

Won-Top Electronics Co., Ltd.
No. 44 Yu Kang North 3rd Road, Chine Chen Dist., Kaohsiung, Taiwan Phone: 886-7-822-5408 or 886-7-822-5410

Fax: 886-7-822-5417 Email: sales@wontop.com Internet: http://www.wontop.com

